

Page 1 of 104

TEST REPORT EN 60335-2-12

Safety of household and similar electrical appliances

Part 2-12: Particular requirements for warming plates and similar appliances

Report Number:	LCSA041923143S
Date of issue:	May. 12, 2023
Total number of pages:	103
Name of Testing Laboratory preparing the Report:	Shenzhen LCS Compliance Testing Laboratory Ltd. Room 101, 201, Building A and Room 301, Building C, Juji Industrial Park, Yabianxueziwei, Shajing Street, Bao'an District, Shenzhen, Guangdong, China
Applicant's name:	Mid Ocean Brands B.V.
Address:	7/F., Kings Tower,111 King Lam Street, Cheung Sha Wan, Kowloon, Hong Kong
Test specification:	
Standard:	EN 60335-2-12:2003+A1:2008+A11:2019+A2:2019;
	EN 60335-1: 2012 + A11: 2014 + A13: 2017 + A1: 2019 + A14: 2019 + A2: 2019 + A15: 2021
Test procedure:	Type test
Non-standard test method:	N/A
Test Report Form No	IEC60335_2_12E
Test Report Form(s) Originator :	VDE Testing and Certification Institute
Master TRF:	Dated 2019-03-22
Copyright © 2019 IEC System of Co and Components (IECEE System). A	nformity Assessment Schemes for Electrotechnical Equipment All rights reserved.
This publication may be reproduced in	whole or in part for non-commercial purposes as long as the

This publication may be reproduced in whole or in part for non-commercial purposes as long as the IECEE is acknowledged as copyright owner and source of the material. IECEE takes no responsibility for and will not assume liability for damages resulting from the reader's interpretation of the reproduced material due to its placement and context.

General disclaimer:

The test results presented in this report relate only to the object tested. This report shall not be reproduced, except in full, without the written approval of the Issuing CB Testing Laboratory. The authenticity of this Test Report and its contents can be verified by contacting the NCB, responsible for this Test Report.





5

讯检测股份

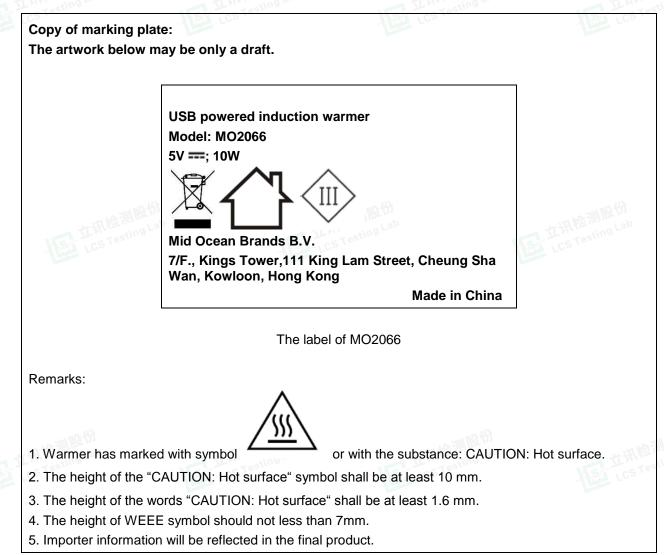
esting Laboratory Ltd. I Room 301, Building C, Juj i, Shajing Street, Bao'an g, China Betty Chen
d Room 301, Building C, Juj i, Shajing Street, Bao'an g, China
d Room 301, Building C, Juj i, Shajing Street, Bao'an g, China
d Room 301, Building C, Juj i, Shajing Street, Bao'an g, China
d Room 301, Building C, Juj i, Shajing Street, Bao'an g, China
d Room 301, Building C, Juj i, Shajing Street, Bao'an g, China
Betty chen
-
Cryps Ji
Crym li Hut UZ
ce Testing Laboratory Ltd. A and Room 301, Building pianxueziwei, Shajing
enzhen, Guangdong, China

TRF No. IEC60335_2_12E



I









2

Test item particulars.	102 100 1	LCs .	- Co to
Classification of insta	Illation and use:	Portable appliance, Class III	
Supply Connection		USB cable	
Possible test case ve	rdicts:		
- test case does not a	pply to the test object	: N/A	
- test object does me	et the requirement	: P (Pass)	
- test object does not	meet the requirement	: F (Fail)	
Testing		检测股份	加檢測股份
Date of receipt of test	item	: 2023-04-19	
Date (s) of performan	ce of tests	: From 2023-04-19 to 2023-05-12	
General remarks:			
These marked "*" test	ort a [_] comma / [X] point is u clauses are not within the scop ration per sub-clause 4.2.5 of	6	
	-		
includes more than one declaration from the Ma sample(s) submitted fo representative of the pr	anufacturer stating that the	Not applicable	
When differences exi	st; they shall be identified in t	the General product information	n section.
	f factory (ies)		
General product info	rmation and other remarks:		
The appliance only use	ed indoor and household.		







Page 5 of 104

REPORT NO.: LCSA041923143S

THAT	IEC	60335-2-12		古讯检问	
Clause	Requirement + Test	Result - Remark	- 18	Verdict	

5	GENERAL CONDITIONS FOR THE TESTS		
	Tests performed according to clause 5, e.g. nature of supply, sequence of testing, etc.		Ρ
5.17	Appliances powered by rechargeable batteries that are recharged in the appliance are tested in accordance with Annex B.		N/A
	Battery-operated appliances powered by batteries that are non-rechargeable or not recharged in the appliance are tested in accordance with Annex S.	1. 11 11 11 11 11 11 11 11 11 11 11 11 1	N/A
6	CLASSIFICATION		ng
6.1	Protection against electric shock: Class 0, 0I, I, II, III	Class III	Р
	For a class III construction with a detachable power supply part the appliance is classified according to the detachable power supply part		N/A
6.2	Protection against harmful ingress of water	IPX0	N/A
7	MARKING AND INSTRUCTIONS		
7.1	Rated voltage or voltage range (V):	Input: 5V	Р
mlt	Symbol for nature of supply, or:		Р
讯检测mala	Rated frequency (Hz):	till检测 Lab	N/A
CS Test	Rated power input (W), or:		P
	Rated current (A):		N/A
	Manufacturer's or responsible vendor's name, trademark or identification mark	See label	Ρ
	Model or type reference:	See label	Р
	Symbol IEC 60417-5172, for class II appliances		N/A
	IP number, other than IPX0:	IPX0	N/A
	Symbol IEC 60417-5180, for class III appliances, unless		Р
2	the appliance is operated by batteries only, or	十田位河	N/A
Et u	for appliances powered by rechargeable batteries recharged in the appliance	LCS Test	N/A
	Symbol IEC 60417-5018, for class II and class III appliances incorporating a functional earth		N/A
	Symbol IEC 60417-5036, for the enclosure of electrically-operated water valves in external hose-sets for connection of an appliance to the water mains, if the working voltage exceeds extra-low voltage		N/A

TRF No. IEC60335_2_12E





	IEC 60335-2-12		
Clause	Requirement + Test	Result - Remark	Verdict
	Appliances intended partially immersed in water for cleaning marked with maximum level of immersion and (IEC 60335-2-12:2002)		N/A
	with substance of following: Do not immerse beyond this level. (IEC 60335-2-12:2002)		N/A
	When the provisions of footnote b to Table 101 app marked with: (IEC 60335-2-12:2002/AMD2:2017)	ly, the appliance shall be	
- 1	- the substance of "CAUTION: Hot surface", or (IEC 60335-2-12:2002/AMD2:2017)	立讯检测	RE (P
ST U	- symbol IEC 60417-5041 (2002-10). (IEC 60335-2-12:2002/AMD2:2017)	Los Ten	Ρ
7.2	Warning for stationary appliances for multiple supply		N/A
	Warning placed in vicinity of terminal cover		N/A
7.3	Range of rated values marked with the lower and upper limits separated by a hyphen		N/A
	Different rated values marked with the values separated by an oblique stroke		N/A
7.4	Appliances adjustable for different rated voltages or rated frequencies, the voltage or the frequency setting is clearly discernible.	立讯检测股份 Testing Lab	N/A
	Requirement met if frequent changes are not required and the rated voltage or rated frequency to which the appliance is to be adjusted is determined from a wiring diagram.	100	N/A
7.5	Appliances with more than one rated voltage or one or more rated voltage ranges, marked with rated input or rated current for each rated voltage or range, unless		N/A
	the power input is related to the arithmetic mean value of the rated voltage range		N/A
	Relation between marking for upper and lower limits of rated power input or rated current and voltage is clear	NST LCSTest	N/A
7.6	Correct symbols used		Р
	Symbol for nature of supply placed next to rated voltage		Ρ
	Symbol for class II appliances placed unlikely to be confused with other marking		N/A
	Units of physical quantities and their symbols according to international standardized system		Ρ





if Ing La	IEC 60335-2-12	title ing Lab	一寸讯和
Clause	Requirement + Test	Result - Remark	Verdict
	[symbol IEC 60417-5041 (2002-10)] caution, hot surface (IEC 60335-2-12:2002/AMD2:2017)		Р
7.7	Connection diagram fixed to appliances to be connected to more than two supply conductors and appliances for multiple supply, unless		N/A
	correct mode of connection is obvious		N/A
7.8	Except for type Z attachment, terminals for connect indicated as follows:	ion to the supply mains	
- T	- marking of terminals exclusively for the neutral conductor (letter N)	 	N/A
Les Lo	- marking of protective earthing terminals (symbol IEC 60417-5019)	LCS TOO	N/A
	- marking of functional earthing terminals (symbol IEC 60417-5018)		N/A
	- marking not placed on removable parts		N/A
7.9	Marking or placing of switches which may cause a hazard		Р
7.10	Indications of switches on stationary appliances and controls on all appliances by use of figures, letters or other visual means	:	P
I R 检测股份	This applies also to switches which are part of a control	立语检测展的 Testing Lab	Ĩ.
	If figures are used, the off position indicated by the figure 0	The second secon	N/A
	The figure 0 indicates only OFF position, unless no confusion with the OFF position		N/A
7.11	Indication for direction of adjustment of controls		N/A
7.12	Instructions for safe use provided		Р
	Details concerning precautions during user maintenance		Р
	The instructions state that:		Р
E to	 the appliance is not to be used by persons (including children) with reduced physical, sensory or mental capabilities, or lack of experience and knowledge, unless they have been given supervision or instruction 	上 LCS Test	Р
	- children being supervised not to play with the appliance		Р
	For a part of class III construction supplied from a detachable power supply unit, the instructions state that the appliance is only to be used with the unit provided	•	N/A





·讯检测版	IEC 60335-2-12		
Clause	Requirement + Test	Result - Remark	Verdict
	Instructions for class III appliances state that it must only be supplied at SELV, unless		Р
	it is a battery-operated appliance, the battery being charged outside the appliance		N/A
	For appliances for altitudes exceeding 2000 m, the maximum altitude is stated		N/A
	The instructions for appliances incorporating a functional earth states that the appliance incorporates an earth connection for functional purposes only		N/A
	Instructions for appliances incorporating appliance inlet, and intended partially or completely immersed in water for cleaning, state that connector removed before appliance cleaned and appliance inlet dried before appliance used again (IEC 60335-2-12:2002)	LCS Test	N/A
	Instructions include substance of following (IEC 6033	5-2-12:2002/AMD1:2008):	Р
	This appliance is intended to be used in household an (IEC 60335-2-12:2002/AMD1:2008)	nd similar applications such as:	Р
	- staff kitchen areas in shops, offices and other working environments; (IEC 60335-2-12:2002/AMD1:2008)		Ρ
田榆测股份	- farm houses; (IEC 60335-2-12:2002/AMD1:2008)	可檢測服份	Р
Los Testing -	- by clients in hotels, motels and other residential type environments; (IEC 60335-2-12:2002/AMD1:2008)	LCS Testing	Р
	- bed and breakfast type environments. (IEC 60335-2-12:2002/AMD1:2008)		Ρ
	Instructions for appliances intended used with connector incorporating thermostat state that only appropriate connector used (IEC 60335-2-12:2002)		N/A
	Instructions for appliances with surfaces of glass-ceramic or similar material forms part of enclosure of live parts include substance of following:		P
E T	WARNING: Do not use the appliance if the surface is cracked. (IEC 60335-2-12:2002)	LCS Test	
	Instructions for appliances used with particular vessels not supplied specify vessels used (IEC 60335-2-12:2002)		N/A
	If symbol IEC 60417-5041 (2002-10) is marked on appliances, its meaning shall be explained and location of areas where the limits are exceeded shall be stated or shown by a drawing.		Р





HANDREN	IEC 60335-2-12	+ 讯检测版 In	大田林
Clause	Requirement + Test	Result - Remark	Verdict
7.12.1	Sufficient details for installation supplied		N/A
	For an appliance intended to be permanently connected to the water mains and not connected by a hose-set, this is stated		N/A
	If different rated voltages or different rated frequencies are marked, the instructions state what action to be taken to adjust the appliance		N/A
7.12.2	Stationary appliances not fitted with means for disconnection from the supply mains having a contact separation in all poles that provide full disconnection under overvoltage category III, the instructions state that means for disconnection must be incorporated in the fixed wiring in accordance with the wiring rules	LCS Test	N/A
7.12.3	Insulation of the fixed wiring in contact with parts exceeding 50 K during clause 11; instructions state that the fixed wiring must be protected		N/A
7.12.4	Instructions for built-in appliances:		
	- dimensions of space		N/A
	- dimensions and position of supporting and fixing		N/A
可检测股份	 minimum distances between parts and surrounding structure 	四位测股份	N/A
Los Testing L.	- minimum dimensions of ventilating openings and arrangement	LCS Testing	N/A
	 connection to supply mains and interconnection of separate components 		N/A
	 allow disconnection of the appliance after installation, by accessible plug or a switch in the fixed wiring, unless 		N/A
	a switch complying with 24.3		N/A
7.12.5	Replacement cord instructions, type X attachment with a specially prepared cord		N/A
	Replacement cord instructions, type Y attachment		N/A
T	Replacement cord instructions, type Z attachment	立 其 和 和	N/A
7.12.6	Caution in the instructions for appliances incorporating a non-self-resetting thermal cut-out that is reset by disconnection of the supply mains, if this cut-out is required to comply with the standard	Tea los	N/A
7.12.7	Instructions for fixed appliances stating how the appliance is to be fixed		N/A
7.12.8	Instructions for appliances connected to the water m	hains:	N/A

TRF No. IEC60335_2_12E





i Rtha Julia	IEC 60335-2-12	女讯检测 lize Lab	THI
Clause	Requirement + Test	Result - Remark	Verdic
	- min. inlet water pressure, if necessary (Pa)::		N/A
	Instructions concerning new and old hose-sets for appliances connected to the water mains by detachable hose-sets		N/A
7.12.9	Instructions specified in 7.12 and from 7.12.1 to 7.12.8 appear together before any other instructions supplied with the appliance		Р
	These instructions may be supplied with the appliance separately from any functional use booklet	- n the W	N/A
E.	They may follow the description of the appliance that identifies parts, or follow the drawings/sketches	LOS Test	P
	In addition, instructions are also available in an alternative format such as on a website or in a format such as a DVD:		Р
7.13	Instructions and other texts in an official language	English language	Р
7.14	Marking clearly legible and durable, rubbing test as specified		Р
ant	Signal words WARNING, CAUTION, DANGER in uppercase having a height as specified		Р
计和检测的文 CS Testing L	Uppercase letter of the text explaining the signal word not smaller than 1,6 mm	立讯信·测加Lab	P
	Moulded in, engraved, or stamped markings either raised above or have a depth below the surface of at least 0,25 mm, unless	L.	N/A
	contrasting colours are used		Р
	Markings checked by inspection, measurement and rubbing test as specified		Р
	Height of the triangle in symbol IEC 60417-5041 (2002-10) is at least 10 mm. (IEC 60335-2-12:2002/AMD2:2017)		Ρ
7.15	Markings on a main part	The second s	P
	Marking clearly discernible from the outside, if necessary after removal of a cover	LES LINE LOS TO ST	ng P
	For portable appliances, cover can be removed or opened without a tool		Ρ
	For stationary appliances, name, trademark or identification mark and model or type reference visible after installation		N/A
	For fixed appliances, name, trademark or identification mark and model or type reference visible after installation according to the instructions		N/A







· 讯检测版 La	IEC 60335-2-12	古讯检测http://	
Clause	Requirement + Test	Result - Remark	Verdict
	Indications for switches and controls placed on or near the components. Marking not on parts which can be positioned or repositioned in such a way that the marking is misleading		Ρ
	Symbol IEC 60417-5018 is placed next to the symbol IEC 60417-5172 or IEC 60417-5180		N/A
	Operation of the appliance as in normal use: marking specified for hot surfaces is clearly visible and (IEC 60335-2-12:2002/AMD2:2017)		Ρ
	it is not placed on a hot functional surface or on surfaces that are exempted from the limits of Table 101. (IEC 60335-2-12:2002/AMD2:2017)	LCS Test	Р
7.16	Marking of a possible replaceable thermal link or fuse link clearly visible with regard to replacing the link		N/A
8	PROTECTION AGAINST ACCESS TO LIVE PART	S	
8.1	Adequate protection against accidental contact with live parts	Class III appliance	N/A
8.1.1	Requirement applies for all positions, detachable parts removed		N/A
可检测股份	Lamps behind a detachable cover not removed, if conditions met	四 檢測股份	N/A
CS Testing	Insertion or removal of lamps, protection against contact with live parts of the lamp cap	Los Testino L	N/A
	Use of test probe B of IEC 61032, with a force not exceeding 1 N: no contact with live parts		N/A
	Use of test probe B of IEC 61032 through openings, with a force of 20 N: no contact with live parts		N/A
8.1.2	Use of test probe 13 of IEC 61032, with a force not exceeding 1 N, through openings in class 0 appliances and class II appliances/constructions: no contact with live parts		N/A
	Test probe 13 also applied through openings in earthed metal enclosures having a non-conductive coating: no contact with live parts	154 LCS Tes	N/A
8.1.3	For appliances other than class II, use of test probe 41 of IEC 61032, with a force not exceeding 1 N: no contact with live parts of visible glowing heating elements		N/A
	For a single switching action obtained by a switching device, requirements as specified		N/A
	For appliances with a supply cord and without a switching device, the single switching action may be obtained by the withdrawal of the plug		N/A







	IEC 60335-2-12	大 語 校 測明 ha Lab	THI
Clause	Requirement + Test	Result - Remark	Verdie
8.1.4	Accessible part not considered live if:		N/A
	- safety extra-low a.c. voltage: peak value not exceeding 42,4 V		N/A
	- safety extra-low d.c. voltage: not exceeding 42,4 V	5V	Р
	 or separated from live parts by protective impedance 		N/A
	If protective impedance: d.c. current not exceeding 2 mA, and		N/A
2	a.c. peak value not exceeding 0,7 mA	一田位刊	N/A
St.	 for peak values over 42,4 V up to and including 450 V, capacitance not exceeding 0,1 μF 	LOS Test	N/A
	- for peak values over 450 V up to and including 15 kV, discharge not exceeding 45 μC		N/A
	 for peak values over 15 kV, the energy in the discharge not exceeding 350 mJ 		N/A
8.1.5	Live parts protected at least by basic insulation befo	ore installation or assembly:	N/A
	- built-in appliances		N/A
	- fixed appliances		N/A
而服务	- appliances delivered in separate units	一個股份	N/A
8.2	Class II appliances and constructions constructed so that there is adequate protection against accidental contact with basic insulation and metal parts separated from live parts by basic insulation only	上记 Testing Lab	N/A
	Only possible to touch parts separated from live parts by double or reinforced insulation		N/A
9	STARTING OF MOTOR-OPERATED APPLIANCE	S	
	Requirements and tests are specified in part 2 when necessary		N/A
10	POWER INPUT AND CURRENT		
10.1	Power input at normal operating temperature, rated voltage and normal operation not deviating from rated power input by more than shown in table 1.:	(see appended table)	NG P
	If the power input varies throughout the operating cycle and the maximum value of the power input exceeds, by a factor greater than two, the arithmetic mean value of the power input occurring during a representative period, the power input is the maximum value that is exceeded for more than 10 % of the representative period.		N/A
	Otherwise the power input is the arithmetic mean		N/A





	IEC 60335-2-12		
Clause	Requirement + Test	Result - Remark	Verdict
	Test carried out at upper and lower limits of the ranges for appliances with one or more rated voltage ranges, unless		N/A
	the rated power input is related to the arithmetic mean value		N/A
10.2	Current at normal operating temperature, rated voltage and normal operation not deviating from rated current by more than shown in table 2:	(see appended table)	N/A
E to	If the current varies throughout the operating cycle and the maximum value of the current exceeds, by a factor greater than two, the arithmetic mean value of the current occurring during a representative period, the current is the maximum value that is exceeded for more than 10 % of the representative period.	立 北 LCS Test	N/A
	Otherwise the current is the arithmetic mean value.		N/A
	Test carried out at upper and lower limits of the ranges for appliances with one or more rated voltage ranges, unless		N/A
	the rated current is related to the arithmetic mean value of the range		N/A
11	HEATING		13
11.1	No excessive temperatures in normal use	立讯 Ang Lab	P
11.2	The appliance is held, placed or fixed in position as described:	Los.	*
	Portable appliances placed away from walls of test corner (IEC 60335-2-12:2002)		Р
11.3	Temperature rises, other than of windings, determined by thermocouples		Р
	Temperature rises of windings determined by resistance method, unless		N/A
	the windings are non-uniform or it is difficult to make the necessary connections		N/A
NSI TI	Accessible surfaces are tested as specified (IEC 60335-2-12:2002/AMD2:2017)	IS THE	Р
11.4	Heating appliances operated under normal operation at 1,15 times rated power input (W):		Р
11.5	Motor-operated appliances operated under normal operation at most unfavourable voltage between 0,94 and 1,06 times rated voltage (V)		N/A
11.6	Combined appliances operated under normal operation at most unfavourable voltage between 0,94 and 1,06 times rated voltage (V)		N/A





讯检测mala	IEC 60335-2-12	ti讯检 ^{测 DLab}	市形位
Clause	Requirement + Test	Result - Remark	Verdict
11.7	Appliances operated until steady conditions established (IEC 60335-2-12:2002)		Р
11.8	Temperature rises monitored continuously and not exceeding the values in table 3	(see appended table)	Р
	Appliance connector incorporates thermostat, temperature rise limit for pins of inlet not apply (IEC 60335-2-12:2002)		N/A
	If the temperature rise of a motor winding exceeds the value of table 3, or		N/A
KSA II	if there is doubt with regard to classification of insulation,	NSL ICSTON	N/A
	tests of annex C are carried out		N/A
	Sealing compound does not flow out		N/A
	Protective devices do not operate, except		Р
	components in protective electronic circuits tested for the number of cycles specified in 24.1.4		N/A
	During the test, the temperature rises are monitored continuously and not exceed the values shown in Table 101. (IEC 60335-2-12:2002/AMD2:2017)		Р
13	LEAKAGE CURRENT AND ELECTRIC STRENGT TEMPERATURE	H AT OPERATING	立讯检
13.1	Leakage current not excessive and electric strength adequate	100	Р
	Heating appliances operated at 1,15 times the rated power input (W):		Р
	Motor-operated appliances and combined appliances supplied at 1,06 times the rated voltage (V):		N/A
	Protective impedance and radio interference filters disconnected before carrying out the tests		N/A
13.2	The leakage current is measured by means of the circuit described in figure 4 of IEC 60990:1999	mtil	RE 65
E L	For class 0I appliances and class I appliances, except parts of class II construction, C may be replaced by a low impedance ammeter	LCS Test	N/A
	Leakage current measurements:	(see appended table)	Р
	Appliances intended to be used with particular metallic vessels, vessels placed on heated surface and connected to accessible metal parts. Metal foil not in contact with heated surface		N/A





100	A state and the	and the left	
T讯检测的L	IEC 60335-2-12	女讯检 jung Lab	1
Clause	Requirement + Test	Result - Remark	Ver
	Other appliances, vessels not placed on heated surface, metal foil being in contact with accessible surfaces of insulating material (IEC 60335-2-12:2002)		F
	Leakage current measurements	(see appended table)	I
13.3	The appliance is disconnected from the supply		I
	Electric strength tests according to table 4	(see appended table)	I
	No breakdown during the tests		
*14	TRANSIENT OVERVOLTAGES		股份
ET .	Appliances withstand the transient over-voltages to which they may be subjected	LCS Test	N
	Clearances having a value less than specified in table 16 subjected to an impulse voltage test, the test voltage specified in table 6	(see appended table)	N
	No flashover during the test, unless		Ν
	of functional insulation if the appliance complies with clause 19 with the clearance short-circuited		N
15	MOISTURE RESISTANCE		
15.1	Enclosure provides the degree of moisture protection according to classification of the appliance	立讯检测股份	N
CSTEE	Compliance checked as specified in 15.1.1, taking into account 15.1.2, followed by the electric strength test of 16.3	LCSTO	E N
	No trace of water on insulation which can result in a reduction of clearances or creepage distances below values specified in clause 29		N
15.1.1	Appliances, other than IPX0, subjected to tests as specified in IEC 60529		Ν
	Water valves containing live parts in external hoses for connection of an appliance to the water mains tested as specified for IPX7 appliances		N
15.1.2	Hand-held appliance turned continuously through the most unfavourable positions during the test	KSA LCS TOST	N
	Built-in appliances installed according to the instructions		N
	Appliances placed or used on the floor or table placed on a horizontal unperforated support		N







	IEC 60335-2-12		
Clause	Requirement + Test	Result - Remark	Verdict
	For IPX3 appliances, the base of wall mounted appliances is placed at the same level as the pivot axis of the oscillating tube		N/A
	For IPX4 appliances, the horizontal centre line of the appliance is aligned with the pivot axis of the oscillating tube, and		N/A
	for appliances normally used on the floor or table, the movement is limited to two times 90° for a period of 5 min, the support being placed at the level of the pivot axis of the oscillating tube		N/A
No II	Wall-mounted appliances, take into account the distance to the floor stated in the instructions	LCS Test	N/A
	Appliances normally fixed to a ceiling are mounted underneath a horizontal unperforated support, the pivot axis of the oscillating tube located at the leve of the underside of the support, and		N/A
	for IPX4 appliances, the movement of the tube is limited to two times 90° from the vertical for a period of 5 min		N/A
	Appliances with type X attachment fitted with a flexible cord as described		N/A
讯检测股份	Detachable parts subjected to the relevant treatment with the main part	女讯检测股份 inglab	N/A
	However, if a part has to be removed for user maintenance and a tool is needed, this part is not removed	Los Test.	N/A
15.2	Spillage of liquid does not affect the electrical insulation		Р
	Spillage solution comprising water containing approximately 1 % NaCl and 0,6 % rinsing agent		Р
	Appliances with type X attachment fitted with a flexible cord as described		N/A
ويرد	Appliances incorporating an appliance inlet tested with or without an connector, whichever is most unfavourable	- 古田检测	N/A
Les L	Detachable parts are removed	ST LCS Tes	Р
	Overfilling test with additional amount of water, over a period of 1 min (I)		N/A
	The appliance withstands the electric strength test of 16.3		Р
	No trace of water on insulation that can result in a reduction of clearances or creepage distances below values specified in clause 29		Р





107

田位测版	IEC 60335-2-12		
Clause	Requirement + Test	Result - Remark	Ve
	Appliances without containers tested with 0,01 l of saline solution for each 100 cm ² of heated surface. Solution poured steadily over surface over period of 1 min (IEC 60335-2-12:2002)		
15.3	Appliances proof against humid conditions		
	Checked by test Cab: Damp heat steady state in IEC 60068-2-78		
	Detachable parts removed and subjected, if necessary, to the humidity test with the main part		N
1	Humidity test for 48 h in a humidity cabinet	30°C, 93%, 48hours	Ibx .
Lea I	Reassembly of those parts that may have been removed	Los Ten	Ν
	The appliance withstands the tests of clause 16		
15.101	Appliances intended partially or completely immersed in water for cleaning have adequate protection against effects of immersion (IEC 60335-2-12:2002)		N
	Tests as specified on three additional appliances (IEC 60335-2-12:2002)		Ν
讯检测股份	After 1 h, appliance removed from saline, dried and subjected to leakage current test of clause 16.2 (IEC 60335-2-12:2002)	打讯检测版份	N
CSTEST	Appliance withstands tests of clause 16.3, voltage as specified in table 4 (IEC 60335-2-12:2002)	Lestest	N
	no trace of liquid on insulation could result in reduction of clearances and creepage distances below values specified in clause 29 (IEC 60335-2-12:2002)		N
	After test as specified on remaining two appliance tests of clause 16.3, voltage as specified in table 4 (IEC 60335-2-12:2002)		N
Ţ	no trace of liquid on insulation could result in reduction of clearances and creepage distances below values specified in clause 29 (IEC 60335-2-12:2002)	立讯检测	N BB (5 mg L
16	LEAKAGE CURRENT AND ELECTRIC STRENGT	Ή	
16.1	Leakage current not excessive and electric strength adequate		
	Protective impedance disconnected from live parts before carrying out the tests		N
	Tests carried out at room temperature and not connected to the supply		





T 讯检 jug La	IEC 60335-2-12	t.讯检测 Lab	Hit
Clause	Requirement + Test	Result - Remark	Verd
	Three-phase appliances: test voltage 1,06 times rated voltage divided by $\sqrt{3}$ (V):		N/A
	Leakage current measurements:	(see appended table)	Р
	Limit values doubled if:		
	- all controls have an off position in all poles, or		N/A
	 the appliance has no control other than a thermal cut-out, or 		N/A
20	- all thermostats, temperature limiters and energy regulators do not have an off position, or	一田检测	N/A
ST	- the appliance has radio interference filters	ST LCS Test	N/A
	With the radio interference filters disconnected, the leakage current do not exceed limits specified:	(see appended table)	N/A
16.3	Electric strength tests according to table 7:	(see appended table)	Р
	Test voltage applied between the supply cord and inlet bushing and cord guard and cord anchorage as specified	(see appended table)	N/A
	No breakdown during the tests		Р
17	OVERLOAD PROTECTION OF TRANSFORMERS CIRCUITS	AND ASSOCIATED	
L讯检测版以 CS Testing La	No excessive temperatures in transformer or associated circuits in event of short-circuits likely to occur in normal use	(see appended table)	N/A
	Appliance supplied with 1,06 or 0,94 times rated voltage under the most unfavourable short-circuit or overload likely to occur in normal use (V):		N/A
	Basic insulation is not short-circuited		N/A
	Temperature rise of insulation of the conductors of safety extra-low voltage circuits not exceeding the relevant value specified in table 3 by more than 15 K		N/A
	Temperature of the winding not exceeding the value specified in table 8	- 147	N/A
E T	However, limits do not apply to fail-safe transformers complying with sub-clause 15.5 of IEC 61558-1	LCS Test	N/A
19	ABNORMAL OPERATION		
19.1	The risk of fire, mechanical damage or electric shock under abnormal or careless operation obviated		Р
	Electronic circuits so designed and applied that a fault will not render the appliance unsafe	(see appended table)	N/A
	radit will not render the appliance and are		





HAL	IEC 60335-2-12		
Clause	Requirement + Test	Result - Remark	Verdict
	Instead of being subjected to tests of clause 19.2 and 19.3, appliances subjected to test of 19.101 (IEC 60335-2-12:2002)		Р
	Appliances incorporating heating elements subjected to the tests of 19.2 and 19.3, and		N/A
	if the appliance also has a control that limit the temperature during clause 11 it is subjected to the test of 19.4, and		N/A
	if applicable, to the test of 19.5		N/A
IST IT	Appliances incorporating PTC heating elements are also subjected to the test of 19.6	LA IN ME	N/A
	Appliances incorporating motors subjected to the tests of 19.7 to 19.10, as applicable		N/A
	Appliances incorporating electronic circuits subjected to the tests of 19.11 and 19.12, as applicable		N/A
	Appliances incorporating contactors or relays subjected to the test of 19.14, being carried out before the tests of 19.11		N/A
on lit	Appliances incorporating voltage selector switches subjected to the test of 19.15	-n lit	N/A
L语情望的La	Unless otherwise specified, the tests are continued until a non-self-resetting thermal cut-out operates, or	立闭拉派 Data LCS Testing Lab	NA
	until steady conditions are established		Р
	If a heating element or intentionally weak part becomes open-circuited, the relevant test is repeated on a second sample		N/A
19.2	Test of appliances with heating elements with restricted heat dissipation; test voltage (V), power input of 0,85 times rated power input (W)		N/A
19.3	Test of 19.2 repeated; test voltage (V), power input of 1,24 times rated power input (W)		N/A
19.4	Test conditions as in clause 11, any control limiting the temperature during tests of clause 11 short-circuited	立 新 位 王 LCS Test	N/A
19.5	Test of 19.4 repeated on class 0I and I appliances with tubular sheathed or embedded heating elements. No short-circuiting, but one end of the element connected to the sheath		N/A
	The test repeated with reversed polarity and the other end of the heating element connected to the sheath		N/A



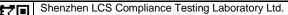


IN THE THINK THE IS	IEC 60335-2-12	ap ap	-int
Clause	Requirement + Test	Result - Remark	Verdict
	The test is not carried out on appliances intended to be permanently connected to fixed wiring and on appliances where an all-pole disconnection occurs during the test of 19.4		N/A
19.6	Appliances with PTC heating elements tested at rated voltage, establishing steady conditions		N/A
	The working voltage of the PTC heating element is increased by 5 % and the appliance is operated until steady conditions are re-established. The voltage is then increased in similar steps until 1,5 times working voltage or until the PTC heating element ruptures (V)	LSL 立语检查	N/A
19.7	Stalling test by locking the rotor if the locked rotor torque is smaller than the full load torque, or		N/A
	locking moving parts of other appliances		N/A
	Locked rotor, capacitors open-circuited one at a time		N/A
	Test repeated with capacitors short-circuited one at a time, unless		N/A
	the capacitor is of class S2 or S3 of IEC 60252-1		N/A
讯检测股份	Appliances with timer or programmer supplied with rated voltage for each of the tests, for a period equal to the maximum period allowed	立讯检测展的 resting Lab	N/A
00.	An electronic timer or programmer that operates to ensure compliance with the test before the maximum period under the conditions of Clause 11 is reached, is a protective electronic circuit	LCS I	N/A
	Other appliances supplied with rated voltage for a period as specified		N/A
	Winding temperatures not exceeding values specified in table 8	(see appended table)	N/A
19.8	Multi-phase motors operated at rated voltage with one phase disconnected		N/A
19.9	Running overload test on appliances incorporating motors intended to be remotely or automatically controlled or liable to be operated continuously	LCS Tes	N/A
	Motor-operated and combined appliances for which 30.2.3 is applicable and that use overload protective devices relying on electronic circuits to protect the motor windings, are also subjected to the test		N/A
	Winding temperatures not exceeding values as specified:	(see appended table)	N/A
19.10	Series motor operated at 1,3 times rated voltage		N/A





HANNER	IEC 60335-2-12	士讯检测 ha Lab	计讯节
Clause	Requirement + Test	Result - Remark	Verdict
	During the test, parts not being ejected from the appliance		N/A
19.11	Electronic circuits, compliance checked by evaluation of the fault conditions specified in 19.11.2 for all circuits or parts of circuits, unless		N/A
	they comply with the conditions specified in 19.11.1		N/A
	Appliances incorporating an electronic circuit that relies upon a programmable component to function correctly, subjected to the test of 19.11.4.8, unless		N/A
t	restarting does not result in a hazard		N/A
Lan La	Appliances having a device with an off position obtained by electronic disconnection, or a device placing the appliance in a stand-by mode, subjected to the tests of 19.11.4	LOS TO	N/A
	If the safety of the appliance under any of the fault conditions depends on the operation of a miniature fuse-link complying with IEC 60127, the test of 19.12 is carried out		N/A
	During and after each test the following is checked:		N/A
an th	- the temperature of the windings do not exceed the values specified in table 8		N/A
讯检测版 cs Testing La	- the appliance complies with the conditions specified in 19.13	立讯检测版Lab	N/A
	- any current flowing through protective impedance not exceeding the limits specified in 8.1.4	1	N/A
	If a conductor of a printed board becomes open-circ considered to have withstood the particular test, pro- conditions are met:		N/A
	- the base material of the printed circuit board withstands the test of annex E		N/A
	- any loosened conductor does not reduce clearance or creepage distances between live parts and accessible metal parts below the values specified in clause 29		N/A
19.11.1	Fault conditions a) to g) in 19.11.2 are not applied to meeting both of the following conditions:	circuits or parts of circuits	N/A
	- the electronic circuit is a low-power circuit, that is, the maximum power at low-power points does not exceed 15 W according to the tests specified		N/A
	 the protection against electric shock, fire hazard, mechanical hazard or dangerous malfunction of other parts of the appliance does not rely on the correct functioning of the electronic circuit 		N/A







HANNALS	IEC 60335-2-12	古 讯检测 ha Lab	
Clause	Requirement + Test	Result - Remark	Verdict
19.11.2	Fault conditions applied one at a time, the appliance specified in clause 11, but supplied at rated voltage, specified:		N/A
	a) short circuit of functional insulation if clearances or creepage distances are less than the values specified in clause 29		N/A
	b) open circuit at the terminals of any component		N/A
	c) short circuit of capacitors, unless		N/A
	they comply with IEC 60384-14	T.A.	N/A
No I	d) short circuit of any two terminals of an electronic component, other than integrated circuits	LCS Test	N/A
	This fault condition is not applied between the two circuits of an optocoupler		N/A
	e) failure of triacs in the diode mode		N/A
	f) failure of microprocessors and integrated circuits		N/A
	g) failure of an electronic power switching device		N/A
an ff	Each low power circuit is short-circuited by connecting the low-power point to the pole of the supply source from which the measurements were made	. an left	N/A
19.11.3	If the appliance incorporates a protective electronic circuit that operates to ensure compliance with clause 19, the appliance is tested as specified	LCS Testing Lab	N/A
19.11.4	Appliances having a device with an off position obtained by electronic disconnection, or		N/A
	a device that can be placed in the stand-by mode,		N/A
	subjected to the tests of 19.11.4.1 to 19.11.4.7, the device being set in the off position or in the stand-by mode		N/A
. A I	Appliances incorporating a protective electronic circuit subjected to the tests of 19.11.4.1 to 19.11.4.7, the tests being carried out after the protective electronic circuit has operated, except that	立闲检济	N/A
	appliances operated for 30 s or 5 min during the test of 19.7 are not subjected to the tests for electromagnetic phenomena.	Tea res	N/A
	Surge protective devices disconnected, unless		N/A
	They incorporate spark gaps		N/A
19.11.4.1	The appliance is subjected to electrostatic discharges in accordance with IEC 61000-4-2, test level 4		N/A







·讯检测版La	IEC 60335-2-12	+ 讯检测 BLab	古田柏
Clause	Requirement + Test	Result - Remark	Verdict
19.11.4.2	The appliance is subjected to radiated fields in accordance with IEC 61000-4-3, at frequency ranges specified		N/A
19.11.4.3	The appliance is subjected to fast transient bursts in accordance with IEC 61000-4-4, test level 3 or 4 as specified		N/A
19.11.4.4	The power supply terminals of the appliance subjected to voltage surges in accordance with IEC 61000-4-5, test level 3 or 4 as specified		N/A
I II	An open circuit test voltage of 2 kV is applicable for the line-to-line coupling mode	立用检查	N/A
- Can III	An open circuit test voltage of 4 kV is applicable for the line-to-earth coupling	TEA Los	N/A
	Earthed heating elements in class I appliances disconnected		N/A
19.11.4.5	The appliance is subjected to injected currents in accordance with IEC 61000-4-6, test level 3		N/A
19.11.4.6	Appliances having a rated current not exceeding 16 A are subjected to the class 3 voltage dips and interruptions in accordance with IEC 61000-4-11		N/A
讯检测股份	Appliances having a rated current exceeding 16 A are subjected to the class 3 voltage dips and interruptions in accordance with IEC 61000-4-34	立讯检测限份 Testing Lab	N/A
19.11.4.7	The appliance is subjected to mains signals in accordance with IEC 61000-4-13, test level class 2	Les.	N/A
19.11.4.8	The appliance is supplied at rated voltage and operated under normal operation. After 60 s the power supply is reduced to a level such that the appliance ceases to respond or parts controlled by the programmable component cease to operate		N/A
	The appliance continues to operate normally, or		N/A
	requires a manual operation to restart		N/A
19.12	If the safety of the appliance for any of the fault conditions specified in 19.11.2 depends on the operation of a miniature fuse-link complying with IEC 60127, the test is repeated, measuring the current flowing through the fuse-link; measured current (A); rated current of the fuse-link (A):	LCS TOS	N/A
19.13	During the tests the appliance does not emit flames, molten metal, poisonous or ignitable gas in hazardous amounts		Ρ
	Temperature rises not exceeding the values shown in table 9	(see appended table)	Р
	Compliance with clause 8 not impaired		N/A





t讯检测B21	IEC 60335-2-12		
Clause	Requirement + Test	Result - Remark	Verdi
	If the appliance can still be operated it complies with 20.2		N/A
	Insulation, other than of class III appliances or class contain live parts, withstands the electric strength te specified in table 4:		N/A
	- basic insulation (V):		N/A
	- supplementary insulation (V):		N/A
	- reinforced insulation (V):		N/A
E	After operation or interruption of a control, clearances and creepage distances across the functional insulation withstand the electric strength test of 16.3, the test voltage being twice the working voltage	LCS Test	N/A
	The appliance does not undergo a dangerous malfunction, and		Ρ
	no failure of protective electronic circuits, if the appliance is still operable		N/A
	Appliances tested with an electronic switch in the of mode:	f position, or in the stand-by	N/A
	- do not become operational, or		N/A
LiR检测服的 LCS Testing La	- if they become operational, do not result in a dangerous malfunction during or after the tests of 19.11.4	立讯检测展的 LCS Testing Lab	N/A
	If the appliance contains lids or doors that are control one of the interlocks may be released provided that:		N/A
	- the lid or door does not move automatically to an open position when the interlock is released, and		N/A
	- the appliance does not start after the cycle in which the interlock was released		N/A
19.14	Appliances operated under the conditions of clause 11, any contactor or relay contact operating under the conditions of clause 11 being short-circuited		N/A
E	For a relay or contactor with more than one contact, all contacts are short-circuited at the same time	LOS TOST	N/A
	A relay or contactor operating only to ensure the appliance is energized for normal use is not short-circuited		N/A
	If more than one relay or contactor operates in clause 11, they are short-circuited in turn		N/A





田检测版La	IEC 60335-2-12	+ 讯检测 De Lab	
Clause	Requirement + Test	Result - Remark	Verdict
19.15	For appliances with a mains voltage selector switch, the switch is set to the lowest rated voltage position and the highest value of rated voltage is applied		N/A
19.101	Appliance operated at rated power input with heated surface completely covered with felt strips for 7 h (IEC 60335-2-12:2002)		Р
	If thermostat operates, test repeated with one-third of heated surface furthest from temperature-sensing element covered (IEC 60335-2-12:2002)	No operate.	N/A
20	STABILITY AND MECHANICAL HAZARDS		ing Lab
20.1	Appliances having adequate stability	100	Р
	Tilting test through an angle of 10°, appliance placed on an inclined plane/horizontal support, not connected to the supply mains; appliance does not overturn		P
	Tilting test repeated on appliances with heating elements, angle of inclination increased to 15°		Р
	Possible heating test in overturned position; temperature rise does not exceed values shown in table 9		N/A
20.2	Moving parts adequately arranged or enclosed as to provide protection against personal injury	立.R.检测版的 Testing Lab	N/A
100	Protective enclosures, guards and similar parts are non-detachable, and	1	N/A
	have adequate mechanical strength		N/A
	Enclosures that can be opened by overriding an interlock are considered to be detachable parts		N/A
	Self-resetting thermal cut-outs and overcurrent protective devices not causing a hazard by unexpected closure		N/A
	Not possible to touch dangerous moving parts with the test probe described		N/A
21	MECHANICAL STRENGTH		ng Lab
Lei Lo	Appliances with surfaces of glass-ceramic or similar material forms part of the enclosure of live parts, three blows with impact energy of 0,70 J also applied to parts of such surfaces not exposed to impacts during test of clause 21.101 (IEC 60335-2-12:2002)	Loste	Ρ
21.1	Appliance has adequate mechanical strength and		Р





讯检测mala	IEC 60335-2-12	trift检测 Lab	市形坊
Clause	Requirement + Test	Result - Remark	Verdict
	Checked by applying 3 blows to every point of the enclosure like to be weak, in accordance with test Ehb of IEC 60068-2-75, spring hammer test, with an impact energy of 0,5 J	(see appended table)	Р
	The appliance shows no damage impairing compliance with this standard, and		Р
	compliance with 8.1, 15.1 and clause 29 not impaired		Р
	If doubt, supplementary or reinforced insulation subjected to the electric strength test of 16.3	- the	Р
E L	If necessary, repetition of groups of three blows on a new sample	LCS Tes	N/A
21.2	Accessible parts of solid insulation having strength to prevent penetration by sharp implements		Р
	Test not applicable if the thickness of supplementary insulation is at least 1 mm and reinforced insulation at least 2 mm		N/A
	The insulation is tested as specified, and does withstand the electric strength test of 16.3		N/A
21.101	Appliances with surfaces of glass-ceramic or similar material forms part of enclosure of live parts, withstand stresses liable to occur in normal use (IEC 60335-2-12:2002):		Р
讯检测12	Test as specified (IEC 60335-2-12:2002)	古讯检测 lab	Р
CS Test	Surface not broken and (IEC 60335-2-12:2002)	LCS Test	Р
	appliance withstand leakage current test of clause 16.2 (IEC 60335-2-12:2002)		Ρ
22	CONSTRUCTION		
22.1	Appliance marked with the first numeral of the IP system, relevant requirements of IEC 60529 are fulfilled		N/A
22.2	Stationary appliance: means to ensure all-pole disco provided:	onnection from the supply being	N/A
	- a supply cord fitted with a plug, or		N/A
T.	- a switch complying with 24.3, or	北讯检测	N/A
Les Lo	- a statement in the instruction sheet that a disconnection incorporated in the fixed wiring is to be provided, or	LCS Tec	N/A
	- an appliance inlet		N/A
	Singe-pole switches and single-pole protective devices for the disconnection of heating elements in single-phase, permanently connected class 01 and class I appliances, connected to the phase		N/A







HANNER	IEC 60335-2-12	+ 讯检测 Beh	Ť.Hi +
Clause	Requirement + Test	Result - Remark	Verdict
22.3	Appliance provided with pins: no undue strain on socket-outlets		N/A
	Applied torque not exceeding 0,25 Nm		N/A
	Pull force of 50 N to each pin after the appliance has being placed in the heating cabinet; when cooled to room temperature the pins are not displaced by more than 1 mm		N/A
	Each pin subjected to a torque of 0,4 Nm; the pins are not rotating, unless		N/A
KSI II	rotating does not impair compliance with this standard	IST LOST	N/A
22.4	Appliance for heating liquids and appliance causing undue vibration not provided with pins for insertion into socket-outlets		Ρ
22.5	No risk of electric shock when touching pins, for appliances having a capacitor with rated capacitance equal to or greater than 0,1 μ F, the appliance being disconnected from the supply at the instant of voltage peak		N/A
	Voltage not exceeding 34 V (V):		N/A
讯检测股份	If compliance relies on the operation of an electronic circuit, the electromagnetic phenomena tests of 19.11.4.3 and 19.11.4.4 are applied	立语检测版份	N/A
<u>, </u>	The discharge test is then repeated three times, voltage not exceeding 34 V (V)	100	N/A
22.6	Electrical insulation not affected by condensing water or leaking liquid		Ρ
	Electrical insulation of class II appliances not affected if a hose ruptures or seal leaks		N/A
	In case of doubt, test as described		N/A
22.7	Adequate safeguards against the risk of excessive pressure in appliances containing liquid or gases or having steam-producing devices		N/A
22.8	Electrical connections not subject to pulling during cleaning of compartments to which access can be gained without the aid of a tool, and that are likely to be cleaned in normal use	Los Tes	N/A
22.9	Insulation, internal wiring, windings, commutators and slip rings not exposed to oil, grease or similar substances, unless		Ρ
	the substance has adequate insulating properties		N/A





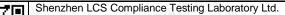
5055	IEC 60335-2-12		
Clause	Requirement + Test	Result - Remark	Verdict
22.10	Not possible to reset voltage-maintained non-self-resetting thermal cut-outs by the operation of an automatic switching device incorporated within the appliance, if:		N/A
	- a non-self-resetting thermal cut-out is required by the standard, and		N/A
	 a voltage maintained non-self-resetting thermal cut-out is used to meet it 		N/A
	Non-self-resetting thermal motor protectors have a trip-free action, unless	検測	N/A
VS I	they are voltage maintained	IST CS Test	N/A
Les .	Reset buttons of non-self-resetting controls so located or protected that accidental resetting is unlikely		N/A
22.11	Reliable fixing of non-detachable parts that provide the necessary degree of protection against electric shock, moisture or contact with moving parts		Ρ
	Obvious locked position of snap-in devices used for fixing such parts		N/A
一位测度代	No deterioration of the fixing properties of snap-in devices used in parts that are likely to be removed during installation or servicing	可给测股份	N/A
cs Testing L	Tests as described	LCS Testing La	Р
22.12	Handles, knobs etc. fixed in a reliable manner, if loosening result in a hazard	E	N/A
	Removing or fixing in wrong position of handles, knobs etc. indicating position of switches or similar components not possible, if resulting in a hazard		N/A
	A choking hazard does not apply to appliances for commercial use		N/A
	Axial force 15 N applied to parts, the shape being so that an axial pull is unlikely to be applied		N/A
- 1	Axial force 30 N applied to parts, the shape being so that an axial pull is likely to be applied	女讯检测	N/A
Let 1	If the part is removed and can be contained within the small parts cylinder, it is considered to be a choking hazard	Les Los Ten	N/A
22.13	Unlikely that handles, when gripped as in normal use, make the operator's hand touch parts having a temperature rise exceeding the value specified for handles which are held for short periods only		N/A
22.14	No ragged or sharp edges creating a hazard for the		Р







	IEC 60335-2-12		
Clause	Requirement + Test	Result - Remark	Verdic
	No exposed pointed ends of self-tapping screws or other fasteners, likely to be touched by the user in normal use or during user maintenance		Р
22.15	Storage hooks and the like for flexible cords smooth and well rounded		N/A
*22.16	Automatic cord reels cause no undue abrasion or damage to the sheath of the flexible cord, no breakage of conductors strands and no undue wear of contacts		N/A
	Cord reel tested with 6000 operations, as specified	- mail	N/A
ST LO	Electric strength test of 16.3, voltage of 1000 V applied	LCS Test	N/A
22.17	Spacers not removable from the outside by hand or by means of a screwdriver or a spanner		N/A
22.18	Current-carrying parts and other metal parts resistant to corrosion		Ρ
22.19	Driving belts not relied upon to provide the required level of insulation, unless		N/A
	constructed to prevent inappropriate replacement		N/A
22.20	Direct contact between live parts and thermal insulation effectively prevented, unless	() () ()	N/A
CS Testing La	material used is non-corrosive, non-hygroscopic and non-combustible	LCS Testing Lab	N/A
22.21	Wood, cotton, silk, ordinary paper and fibrous or hygroscopic material not used as insulation, unless		Ρ
	impregnated		N/A
	This requirement does not apply to magnesium oxide and mineral ceramic fibres used for the electrical insulation of heating elements		N/A
22.22	Appliances not containing asbestos		Р
22.23	Oils containing polychlorinated biphenyl (PCB) not used		Ρ
22.24	Bare heating elements, except in class III appliances or class III constructions that do not contain live parts, adequately supported	Los Test	N/A
	In case of rupture, the heating conductor is unlikely to come in contact with accessible metal parts		N/A









	IEC 60335-2-12		
Clause	Requirement + Test	Result - Remark	Verdict
22.26	For class III constructions the insulation between parts operating at safety extra-low voltage and other live parts complies with the requirements for double or reinforced insulation		N/A
22.27	Parts connected by protective impedance separated by double or reinforced insulation		N/A
22.28	Metal parts of class II appliances conductively connected to gas pipes or in contact with water, separated from live parts by double or reinforced insulation		N/A
22.29	Class II appliances permanently connected to fixed wiring so constructed that the required degree of access to live parts is maintained after installation	LOS Test	N/A
22.30	Parts serving as supplementary or reinforced insulation fixed so that they cannot be removed without being seriously damaged, or		N/A
	so constructed that they cannot be replaced in an incorrect position, and so that if they are omitted, the appliance is rendered inoperable or manifestly incomplete		N/A
22.31	Neither clearances nor creepage distances over supplementary and reinforced insulation reduced below values specified in clause 29 as a result of wear	在用检测股份	N/A
Ce.,	Neither clearances nor creepage distances between live parts and accessible parts reduced below values for supplementary insulation if wires, screws etc. become loose	Les	N/A
*22.32	Supplementary and reinforced insulation constructed or protected against pollution so that clearances or creepage distances are not reduced below the values in clause 29		N/A
	Supplementary insulation of natural or synthetic rubber resistant to ageing, or arranged and dimensioned so that creepage distances are not reduced below values specified in 29.2		N/A
E T	Ceramic material not tightly sintered, similar materials or beads alone not used as supplementary or reinforced insulation	LCS Test	N/A
	Ceramic and similar porous material in which heating conductors are embedded is considered to be basic insulation, not reinforced insulation		N/A
	Oxygen bomb test at 70 °C for 96 h and 16 h at room temperature		N/A







HAMINE	IEC 60335-2-12	古 讯检测 Balab	古田精
Clause	Requirement + Test	Result - Remark	Verdict
22.33	Conductive liquids that are or may become accessible in normal use and conductive liquids that are in contact with unearthed accessible metal parts are not in direct contact with live parts, or		N/A
	unearthed metal parts separated from live parts by basic insulation only		N/A
	Electrodes not used for heating liquids		N/A
	For class II constructions, conductive liquids that are or may become accessible in normal use and conductive liquids that are in contact with unearthed accessible metal parts, not in direct contact with basic or reinforced insulation, unless	上 LCS Test	N/A
	the reinforced insulation consists of at least 3 layers		N/A
	For class II constructions, conductive liquids which are in contact with live parts, not in direct contact with reinforced insulation, unless		N/A
	the reinforced insulation consists of at least 3 layers		N/A
一個時代	An air layer not used as basic or supplementary insulation in a double insulation system if likely to be bridged by leaking liquid	- THE GA	N/A
22.34	Shafts of operating knobs, handles, levers etc. not live, unless	Titles Testing Lab	N/A
	the shaft is not accessible when the part is removed	~	N/A
22.35	For other than class III constructions, handles, levers and knobs, held or actuated in normal use, not becoming live in the event of a failure of basic insulation		N/A
TI TI	Such parts being of metal, and their shafts or fixings are likely to become live in the event of a failure of basic insulation, are either adequately covered by insulation material or their accessible parts are separated from their shafts or fixings by supplementary insulation	在田楂河	N/A
	This requirement does not apply to handles, levers and knobs on stationary appliances and cordless appliances, other than those of electrical components, provided they are reliably connected to an earthing terminal or earthing contact, or separated from live parts by earthed metal.	LOS IS	N/A
	Insulating material covering metal handles, levers and knobs withstand the electric strength test of 16.3 for supplementary insulation		N/A





Ola	Deminung L Trate of Testing	Desult Demend	Vie all
Clause	Requirement + Test	Result - Remark	Verdic
22.36	For appliances other than class III, handles continuously held in the hand in normal use so constructed that when gripped as in normal use, the operators hand is not likely to touch metal parts, unless		N/A
	they are separated from live parts by double or reinforced insulation		N/A
22.37	Capacitors in class II appliances not connected to accessible metal parts and their casings, if of metal, separated from accessible metal parts by supplementary insulation, unless	立 讯检测	N/A
1 SA L	the capacitors comply with 22.42	LCS Tes	N/A
22.38	Capacitors not connected between the contacts of a thermal cut-out		N/A
22.39	Lamp holders used only for the connection of lamps		N/A
22.40	Motor-operated appliances and combined appliances intended to be moved while in operation, or having accessible moving parts, fitted with a switch to control the motor. The actuating member of the switch being easily visible and accessible		N/A
·讯检测版中 csTesting L	If the appliance cannot operate continuously, automatically or remotely without giving rise to a hazard, appliances for remote operation being fitted with a switch for stopping the operation. The actuating member of the switch being easily visible and accessible	立语标意义的 Lab	N/A
22.41	No components, other than lamps, containing mercury		Р
22.42	Protective impedance consisting of at least two separate components		N/A
	Values specified in 8.1.4 not exceeded if any one of the components are short-circuited or open-circuited		N/A
15 T	Resistors checked by the test of 14.1 a) in IEC 60065	LCS Test	N/A
	Capacitors checked by the tests for class Y capacitors in IEC 60384-14		N/A
22.43	Appliances adjustable for different voltages, accidental changing of the setting of the voltage unlikely to occur		N/A
22.44	Appliances not having an enclosure that is shaped or decorated like a toy		Р







田检测股功	IEC 60335-2-12	+讯检测版 Lab	* IFF
Clause	Requirement + Test	Result - Remark	Verdic
22.45	When air is used as reinforced insulation, clearances not reduced below the values specified in 29.1.3 due to deformation as a result of an external force applied to the enclosure		N/A
*22.46	For programmable protective electronic circuits used to ensure compliance with the standard, the software contains measures to control the fault/error conditions in table R.1		N/A
NS I	Software that contains measures to control the fault/error conditions specified in table R.2 is to be specified in parts 2 for particular constructions or to address specific hazards	「 」 立 派 校 不 下 、 、 、 、 、 、 、 、 、 、 、 、 、	N/A
The c	These requirements are not applicable to software used for functional purpose or compliance with clause 11		N/A
*22.47	Appliances connected to the water mains withstand the water pressure expected in normal use		N/A
	No leakage from any part, including any inlet water hose		N/A
*22.48	Appliances connected to the water mains constructed to prevent backsiphonage of non-potable water		N/A
22.49	For remote operation, the duration of operation is to be set before the appliance can be started, unless	立計構造測的Lab LCS Testing Lab	N/A
	the appliance switches off automatically or can operate continuously without hazard		N/A
22.50	Controls incorporated in the appliance take priority over controls actuated by remote operation		N/A
22.51	There is a control on the appliance manually adjusted to the setting for remote operation before the appliance can be operated in this mode		N/A
	There is a visual indication showing that the appliance is adjusted for remote operation		N/A
Nel II	These requirements not necessary on appliances th without giving rise to a hazard:	at can operate as follows,	N/A
The second	- continuously, or		N/A
	- automatically, or		N/A
	- remotely		N/A







田检测股份	IEC 60335-2-12	an the Miller the	-::A¥
Clause	Requirement + Test	Result - Remark	Verdict
22.53	Class II appliances and class III appliances that incorporate functionally earthed parts have at least double insulation or reinforced insulation between live parts and the functionally earthed parts		N/A
22.54	Button cells and batteries designated R1 not accessible without the aid of a tool, unless		N/A
	the cover of their compartment can only be opened after at least two independent movements have been applied simultaneously		N/A
22.55	Devices operated to stop the intended function of the appliance, if any, are be distinguished from other manual devices by means of shape, size, surface texture or position	LCS Tes	Р
	The requirement concerning position does not preclude use of a push on push off switch		Р
	An indication when the device has been operated is	given by:	
	tactile feedback from the actuator or from the appliance, or		Р
	- reduction in heat output; or		Р
	- audible and visible feedback		N/A
22.56	Detachable power supply part provided with the part of class III construction	立讯检测股份	N/A
22.57	The properties of non-metallic materials do not degrade from exposure to UV-C radiation, as specified in annex T	LCS TOST	N/A
	This requirement does not apply to glass, ceramics or similar materials		N/A
22.101	Portable appliances not have openings on underside that would allow small items to penetrate and touch live parts (IEC 60335-2-12:2002)	No live parts	N/A
	Distance (mm) be at least 6 mm between supporting surface and live parts through openings (IEC 60335-2-12:2002)		N/A
E T	However, if appliance fitted with legs, distance increased to 10 mm if appliance intended to stand on table and (IEC 60335-2-12:2002)	LCS Tes	N/A
	to 20 mm if it is intended to stand on floor. (IEC 60335-2-12:2002):		N/A
23	INTERNAL WIRING		
23.1	Wireways smooth and free from sharp edges		Р





Http://www.	IEC 60335-2-12		
Clause	Requirement + Test	Result - Remark	Verdict
	Wire holes in metal well-rounded or provided with bushings		N/A
	Wiring effectively prevented from coming into contact with moving parts		N/A
23.2	Beads etc. on live wires cannot change their position, and are not resting on sharp edges		N/A
	Beads inside flexible metal conduits contained within an insulating sleeve		N/A
23.3	Electrical connections and internal conductors movable relatively to each other not exposed to undue stress	LISA LOST CS Test	N/A
	Flexible metallic tubes not causing damage to insulation of conductors		N/A
	Open-coil springs not used		N/A
	Adequate insulating lining provided inside a coiled spring, the turns of which touch one another		N/A
	No damage after 10 000 flexings for conductors flexed during normal use, or		N/A
	100 flexings for conductors flexed during user maintenance		N/A
E讯检测股的	Electric strength test of 16.3, 1000 V between live parts and accessible metal parts	立讯检测版 ^{D3}	N/A
100	Not more than 10 % of the strands of any conductor broken, and	100	N/A
	not more than 30 % for wiring supplying circuits that consume no more than 15 W		N/A
23.4	Bare internal wiring sufficiently rigid and fixed		N/A
23.5	The insulation of internal wiring subjected to the supply mains voltage withstanding the electrical stress likely to occur in normal use		N/A
	Basic insulation electrically equivalent to the basic insulation of cords complying with IEC 60227 or IEC 60245, or		N/A
E L	no breakdown when a voltage of 2000 V is applied for 15 min between the conductor and metal foil wrapped around the insulation	LCS Test	N/A
	For class II construction, the requirements for supplementary insulation and reinforced insulation apply,		N/A
	except that the sheath of a cord complying with IEC 60227 or IEC 60245 may provide supplementary insulation.		N/A





	IEC 60335-2-12		
Clause	Requirement + Test	Result - Remark	Verdict
	A single layer of internal wiring insulation does not provide reinforced insulation		N/A
23.6	Sleeving used as supplementary insulation on internal wiring retained in position by clamping at both ends, or		N/A
	be such that it can only be removed by breaking or cutting		N/A
23.7	The colour combination green/yellow only used for earthing conductors		N/A
23.8	Aluminium wires not used for internal wiring		Р
23.9	Stranded conductors not consolidated by soldering where they are subjected to contact pressure, unless	LCS Tes	N/A
	the contact pressure is provided by spring terminals		N/A
23.10	The insulation and sheath of internal wiring, incorporated in external hoses for the connection of an appliance to the water mains, at least equivalent to that of light polyvinyl chloride sheathed flexible cord (60227 IEC 52)		N/A
24	COMPONENTS		
24.1	Components comply with safety requirements in relevant IEC standards	立讯他演Lab	Р
	List of components	(see appended table)	Р
	Motors not required to comply with IEC 60034-1, they are tested as part of the appliance		N/A
	Relays tested as part of the appliance, or		N/A
	alternatively acc. to IEC 60730-1, and meeting the additional requirements in IEC 60335-1		N/A
	The requirements of Clause 29 apply between live parts of components and accessible parts of the appliance		Ρ
E L	Components can comply with the requirements for clearances and creepage distances for functional insulation in the relevant component standard	Los Tes	Ρ
	30.2 of this standard apply to parts of non-metallic material in components including parts of non- metallic material supporting current-carrying connections		Ρ
	Components that have not been previously tested to comply with the IEC standard for the relevant component are tested according to the		Р





Htta Junx La	IEC 60335-2-12		
Clause	Requirement + Test	Result - Remark	Verdict
	Components that have been previously tested to comply with the resistance to fire requirements in the IEC standard for the relevant component need not be retested provided the specified conditions are met		Ρ
	If these conditions are not satisfied, the component is tested as part of the appliance.		Р
	Power electronic converter circuits not required to comply with IEC 62477-1, they are tested as part of the appliance	. ~ 7	N/A
E to	If components have not been tested and found to comply with relevant IEC standard for the number of cycles specified, they are tested in accordance with 24.1.1 to 24.1.9	LOS Test	N/A
	For components mentioned in 24.1.1 to 24.1.9 no additional tests specified in the relevant component standard are necessary other than those specified in 24.1.1 to 24.1.9		Ρ
	Components not tested and found to comply with relevant IEC standard and components not marked or not used in accordance with its marking, tested under the conditions occurring in the appliance		P
L讯检测股份 LCS Testing La	Lampholders and starterholders that have not being tested and found to comply with the relevant IEC standard, tested as a part of the appliance and additionally according to the gauging and interchangeability requirements of the relevant IEC standard	立訊检測股份 LCS Testing Lab	NIS .
	No additional tests specified for nationally standardized plugs such as those detailed in IEC/TR 60083 or connectors complying with the standard sheets of IEC 60320-1 and IEC 60309		N/A
24.1.1	Capacitors likely to be permanently subjected to the supply voltage and used for radio interference suppression or for voltage dividing, complying with IEC 60384-14		N/A
IS II	If the capacitors have to be tested, they are tested according to annex F	IST LOS TOST	N/A
24.1.2	Transformers in associated switch mode power supplies comply with Annex BB of IEC 61558-2-16		N/A
	Safety isolating transformers complying with IEC 61558-2-6		N/A
	If they have to be tested, they are tested according to annex G		N/A
24.1.3	Switches complying with IEC 61058-1, the number of cycles of operation being at least 10 000		N/A



I



·讯检测版 La	IEC 60335-2-12	古语 ALab	THIT
Clause	Requirement + Test	Result - Remark	Verdic
	If they have to be tested, they are tested according to annex H		N/A
	If the switch operates a relay or contactor, the complete switching system is subjected to the test		N/A
	If the switch only operates a motor staring relay complying with IEC 60730-2-10 with the number of cycles of a least 10 000 as specified, the complete switching system need not be tested		N/A
24.1.4	Automatic controls complying with IEC 60730-1 with number of cycles of operation being at least:	the relevant part 2. The	
VS I	- thermostats:	IST LCS Test	N/A
	- temperature limiters:1 000		N/A
	- self-resetting thermal cut-outs:		N/A
	- voltage maintained non-self-resetting thermal cut-outs:1 000		N/A
	- other non-self-resetting thermal cut-outs:		N/A
	- timers:		N/A
	- energy regulators:10 000		N/A
L讯检测股份 cs Testing La	The number of cycles for controls operating during clause 11 need not be declared, if the appliance meets the requirements of this standard when they are short-circuited	立讯检测度的 LCSTesting Lab	N/A
	Thermal motor protectors are tested in combination with their motor under the conditions specified in annex D		N/A
	For water valves containing live parts and that are incorporated in external hoses for connection of an appliance to the water mains, the degree of protection declared for subclause 6.5.2 of IEC 60730-2-8 is IPX7		N/A
	Thermal cut-outs of the capillary type comply with the requirements for type 2.K controls in IEC 60730-2-9		N/A
24.1.5	Appliance couplers complying with IEC 60320-1	工讯管告	N/A
Par o	However, for appliances classified higher than IPX0, the appliance couplers complying with IEC 60320-2-3	Les Los in	N/A
	Appliance couplers incorporating thermostats, therma IEC 60320-1 is applicable except that (IEC 60335-2-1		N/A
	 earthing contact of connector allowed to be accessible, provided that contact not likely to be gripped during insertion or (IEC 60335-2-12:2002) 		N/A
	withdrawal of connector; (IEC 60335-2-12:2002)		N/A





讯检ingLa	IEC 60335-2-12	till the ing Lab	- 古讯检
Clause	Requirement + Test	Result - Remark	Verdict
	- temperature required for test of clause 18 is that measured on pins of appliance inlet during heating test of 11 of this standard; (IEC 60335-2-12:2002)		N/A
	- breaking-capacity test of clause 19 carried out using inlet of appliance; (IEC 60335-2-12:2002)		N/A
	- temperature rise of current-carrying parts specified in clause 21 not determined. (IEC 60335-2-12:2002)		N/A
	Interconnection couplers complying with IEC 60320-2-2	- n the W	N/A
24.1.6	Small lamp holders similar to E10 lampholders complying with IEC 60238, the requirements for E10 lampholders being applicable	-CSTest	N/A
24.1.7	For remote operation of the appliance via a telecommunication network, the relevant standard for the telecommunication interface circuitry in the appliance is IEC 62151		N/A
24.1.8	The relevant standard for thermal links is IEC 60691		N/A
-miller W	Thermal links not complying with IEC 60691 are considered to be an intentionally weak part for the purposes of clause 19	- mill BE (F)	N/A
24.1.9	Contactors and relays, other than motor starting relays, tested as part of the appliance	THREAM Lab	N/A
	They are also tested in accordance with clause 17 of IEC 60730-1, the number of cycles of operations in 24.1.4 selected according to the contactor or relay function in the appliance		N/A
24.2	Appliances not fitted with:		
	- switches, automatic controls or power supplies in flexible cords		Р
	- devices causing the protective device in the fixed wiring to operate in the event of a fault in the appliance		Р
LET I	- thermal cut-outs that can be reset by soldering, unless	LOS TOST	N/A
	the solder has a melding point of at least 230 °C		N/A
24.3	Switches intended for all-pole disconnection of stationary appliances are directly connected to the supply terminals and have a contact separation in all poles, providing full disconnection under overvoltage category III conditions		N/A



Shenzhen LCS Compliance Testing Laboratory Ltd. Add: Room 101, 201, Building A and Room 301, Building C, Juji Industrial Park, Yabianxueziwei, Shajing Street, Bao'an District, Shenzhen, Guangdong, China Tel: +(86) 0755-82591330 | E-mail: webmaster@lcs-cert.com | Web: www.lcs-cert.com Scan code to check authenticity

I



Clause	Requirement + Test	Result - Remark	Verdic
24.4	Plugs and socket-outlets for extra-low voltage circuits and heating elements, not interchangeable with plugs and socket-outlets listed in IEC/TR 60083 or IEC 60906-1 or with connectors and appliance inlets complying with the standard sheets of IEC 60320-1		N/A
24.5	Capacitors in auxiliary windings of motors marked with their rated voltage and capacitance, and used accordingly		N/A
	Voltage across capacitors in series with a motor winding does not exceed 1,1 times rated voltage, when the appliance is supplied at 1,1 times rated voltage under minimum load	上 LCS Test	N/A
24.6	Working voltage of motors connected to the supply mains and having basic insulation that is inadequate for the rated voltage of the appliance, not exceeding 42 V		N/A
	In addition, the motors comply with the requirements of annex I		N/A
24.7	Detachable hose-sets for connection of appliances to the water mains comply with IEC 61770		N/A
-24	They are supplied with the appliance	an Hà	N/A
訊检测版 CS Testing	Appliances intended to be permanently connected to the water mains not connected by a detachable hose-set	立讯检测版Lob LCS Testing Lab	N/A
24.8	Motor running capacitors in appliances for which 30.2.3 is applicable and that are permanently connected in series with a motor winding, not causing a hazard in event of a failure		N/A
	One or more of the following conditions are to be m	et:	N/A
	- the capacitors are of class S2 or S3 according to IEC 60252-1		N/A
	- the capacitors are housed within a metallic or ceramic enclosure		N/A
Nal 1	- the distance of separation of the outer surface to adjacent non-metallic parts exceeds 50 mm	北京工作権	N/A
1 See	- adjacent non-metallic parts within 50 mm withstand the needle-flame test of annex E	The c	N/A
	- adjacent non-metallic parts within 50 mm classified as at least V-1 according to IEC 60695-11-10		N/A
25	SUPPLY CONNECTION AND EXTERNAL FLEXIE	BLE CORDS	
25.1	Appliance not intended for permanent connection to connection to the supply:	o fixed wiring, means for	Ρ







	IEC 60335-2-12		
Clause	Requirement + Test	Result - Remark	Verdia
	- supply cord fitted with a plug, the current rating and voltage rating of the plug being not less than the corresponding ratings of its associated appliance	USB cable with USB connector to connected to SELV output USB port.	Ρ
	- an appliance inlet having at least the same degree of protection against moisture as required for the appliance, or		N/A
	- pins for insertion into socket-outlets		N/A
	Appliances incorporating appliance inlet not comply with standard sheets of IEC 60320-1 supplied with cord set (IEC 60335-2-12:2002)	- 7 徐刊	N/A
25.2	Appliance not provided with more than one means of connection to the supply mains	LOS Test	Р
	Stationary appliance for multiple supply may be provided with more than one means of connection, provided electric strength test of 1250 V for 1 min between each means of connection causes no breakdown		N/A
25.3	Appliance intended to be permanently connected to of the following means for connection to the supply r		N/A
	- a set of terminals allowing the connection of a flexible cord		N/A
山榆利服竹	- a fitted supply cord	田校测展的	N/A
Los Testing L	- a set of supply leads accommodated in a suitable compartment	LCS Testing L	N/A
	 a set of terminals for the connection of cables of fixed wiring, cross-sectional areas specified in 26.6, and the appliance allows the connection of the supply conductors after the appliance has been fixed to its support 		N/A
	- a set of terminals and cable entries, conduit entries, knock-outs or glands, allowing connection of appropriate types of cable or conduit, and the appliance allows the connection of the supply conductors after the appliance has been fixed to its support		N/A
E	For a fixed appliance constructed so that parts can be removed to facilitate easy installation, this requirement is met if it is possible to connect the fixed wiring without difficulty after a part of the appliance has been fixed to its support	LCS Test	N/A
25.4	Cable and conduit entries, rated current of appliance not exceeding 16 A, dimension according to table 10 (mm)		N/A
	Introduction of conduit or cable does not reduce clearances or creepage distances below values specified in clause 29		N/A



202



HATTHE	IEC 60335-2-12	+ 讯检测 Bet	-
Clause	Requirement + Test	Result - Remark	Ve
25.5	Method for assembling the supply cord to the applia	nce:	
	- type X attachment		Ν
	- type Y attachment		Ν
	- type Z attachment, if allowed in relevant part 2		Ν
	Type X attachment, other than those with a specially prepared cord, not used for flat twin tinsel cords		Ν
E	For multi-phase appliances supplied with a supply cord and that are intended to be permanently connected to fixed wiring, the supply cord is assembled to the appliance by type Y attachment	上 LCS Test	Ν
25.6	Plugs fitted with only one flexible cord	One USB cable.	Ν
25.7	Light polyvinyl chloride sheathed cord (code designation 60227 IEC 52) allowed, irrespective of mass of appliance (IEC 60335-2-12:2002)		Ν
	Supply cords, other than for class III appliances, bei	ng one of the following types:	
	- rubber sheathed (at least 60245 IEC 53)		Ν
	- polychloroprene sheathed (at least 60245 IEC 57)		Ν
いの一般	- Polyvinyl chloride sheathed. Not used if they are like temperature rise exceeding 75 K during the test of cla		
Littesting L LCS Testing L	- light polyvinyl chloride sheathed cord (60227 IEC 52), for appliances not exceeding 3 kg	LCS Testing Lab	
	- ordinary polyvinyl chloride sheathed cord (60227 IEC 53), for other appliances		Ν
	- Heat resistant polyvinyl chloride sheathed. Not used than specially prepared cords	for type X attachment other	
	 heat-resistant light polyvinyl chloride sheathed cord (60227 IEC 56), for appliances not exceeding 3 kg 		Ν
	- heat-resistant polyvinyl chloride sheathed cord (60227 IEC 57), for other appliances		Ν
	- halogen-free, low smoke, thermoplastic insulated a	and sheathed	
E	 light duty halogen-free low smoke flexible cable (62821 IEC 101) for circular cable and (62821 IEC 101f) for flat cable 	Los Test	Ν
	Ordinary duty halogen-free low smoke flexible cable (62821 IEC 102) for circular cable and (62821 IEC 102f(for flat cable		Ν
	Supply cords for class III appliances adequately insulated		Ν
	Test with 500 V for 2 min for supply cords of		Ν





识检测股加	IEC 60335-2-12	士·讯检测服物	上语样
Clause	Requirement + Test	Result - Remark	Verdict
25.8	Nominal cross-sectional area of supply cords not less than table 11; rated current (A); cross-sectional area (mm ²)		N/A
25.9	Supply cords not in contact with sharp points or edges		N/A
25.10	Supply cord of class I appliances have a green/yellow core for earthing		N/A
	In multi-phase appliances, the colour of the neutral conductor of the supply cord is blue.		N/A
- 1	Where additional neutral conductors are provided in	the supply cord:	
ST L	- other colours may be used for these additional neutral conductors;	Les Les To-	N/A
	- all of the neutral conductors and line conductors are identified by marking using the alpha numeric notation specified in IEC 60445		N/A
	- the supply cord is fitted to the appliance		N/A
25.11	Conductors of supply cords not consolidated by soldering where they are subject to contact pressure, unless		N/A
人间股份	the contact pressure is provided by spring terminals	小测版份	NA
25.12	Insulation of the supply cord not damaged when moulding the cord to part of the enclosure	LCS Testing Lab	N/A
25.13	Inlet openings so constructed as to prevent damage to the supply cord		N/A
	If it is not evident that the supply cord can be introduced without risk of damage, a non- detachable lining or bushing complying with 29.3 for supplementary insulation provided		N/A
	If unsheathed supply cord, a similar additional bushing or lining is required, unless the appliance is		N/A
	class 0, or	1	N/A
T	a class III appliance not containing live parts	工工研究	N/A
25.14	Supply cords moved while in operation adequately protected against excessive flexing	- Lea 100 10	N/A
	Flexing test, as described:		
	- applied force (N):		N/A
	- number of flexings:		N/A
	The test does not result in:		





HAMBER	IEC 60335-2-12	古讯检测hot hab	六讯 检
Clause	Requirement + Test	Result - Remark	Verdict
	- breakage of more than 10% of the strands of any conductor		N/A
	- separation of the conductor from its terminal		N/A
	- loosening of any cord guard		N/A
	- damage to the cord or the cord guard		N/A
	- broken strands piercing the insulation and becoming accessible		N/A
25.15	For appliances with supply cord and appliances to be permanently connected to fixed wiring by a flexible cord, conductors of the supply cord relieved from strain, twisting and abrasion by use of cord anchorage	Los Tes	N/A
	The cord cannot be pushed into the appliance to such an extent that the cord or internal parts of the appliance can be damaged		N/A
	Pull and torque test of supply cord:		
	- fixed appliances: pull 100 N; torque (not on automatic cord reel) (Nm):		N/A
小咖股份	- other appliances: values shown in table 12: mass (kg); pull (N); torque (not on automatic cord reel) (Nm)	人利服份	N/A
CS Testing La	Pull and torque test of supply cord, values shown in table 12: mass (kg); pull (N); torque (not on automatic cord reel) (Nm)		N/A
	Cord not damaged and max. 2 mm displacement of the cord		N/A
25.16	Cord anchorages for type X attachments constructed	d and located so that:	
	- replacement of the cord is easily possible		N/A
	 it is clear how the relief from strain and the prevention of twisting are obtained 		N/A
	- they are suitable for different types of supply cord		N/A
- 11	- cord cannot touch the clamping screws of cord anchorage if these screws are accessible, unless	立用检 节	N/A
	they are separated from accessible metal parts by supplementary insulation	Lostes	N/A
	- the cord is not clamped by a metal screw which bears directly on the cord		N/A
	- at least one part of the cord anchorage securely fixed to the appliance, unless		N/A
	it is part of a specially prepared cord		N/A





HATT	IEC 60335-2-12	+ 讯检测 BER	计形的
Clause	Requirement + Test	Result - Remark	Verdict
	the appliance becomes inoperative or incomplete or the parts cannot be removed without a tool		N/A
	- if labyrinths can be bypassed the test of 25.15 is nevertheless withstood		N/A
	 for class 0, 0I and I appliances they are of insulating material or are provided with an insulating lining, unless 		N/A
	failure of the insulation of the cord does not make accessible metal parts live		N/A
NSI II	- for class II appliances they are of insulating material, or	IST LOSTOS	N/A
	if of metal, they are insulated from accessible metal parts by supplementary insulation		N/A
	After the test of 25.15, under the conditions specified, the conductors have not moved by more than 1 mm in the terminals		N/A
25.17	Adequate cord anchorages for type Y and Z attachment, test with the cord supplied with the appliance		N/A
25.18	Cord anchorages only accessible with the aid of a tool, or	and the	N/A
讯检测 ng La	Constructed so that the cord can only be fitted with the aid of a tool	上讯标 ^{和国内AD}	N/A
25.19	Type X attachment, glands not used as cord anchorage in portable appliances	2	N/A
	Tying the cord into a knot or tying the cord with string not used		N/A
25.20	The conductors of the supply cord for type Y and Z attachment insulated from accessible metal parts		N/A
25.21	Space for supply cord for type X attachment or for co constructed:	onnection of fixed wiring	
	- to permit checking of conductors with respect to correct positioning and connection before fitting any cover	立 田恤河	N/A
Les Ic	- so there is no risk of damage to the conductors or their insulation when fitting the cover	Los Tes	N/A
	- for portable appliances, so that the uninsulated end of a conductor, if it becomes free from the terminal, prevented from contact with accessible metal parts		N/A
	2 N test to the conductor for portable appliances; no contact with accessible metal parts		N/A
25.22	Appliance inlets:		N/A





	IEC 60335-2-12		
Clause	Requirement + Test	Result - Remark	Verdict
	Requirement not applicable to appliance inlets complying with IEC 60320-1		N/A
	- connector can be inserted without difficulty		Р
	- the appliance is not supported by the connector		Р
	 not for cold conditions if temp. rise of external metal parts exceeds 75 K during clause 11, unless 		N/A
	the supply cord is unlikely to touch such metal parts		N/A
25.23	Interconnection cords comply with the requirements for the supply cord, except that:	立用检测	N/A
The w	- the cross-sectional area of the conductors is determined on the basis of the maximum current during clause 11		N/A
	- the thickness of the insulation may be reduced		N/A
	- for class I or class II appliance with class III construction, the cross sectional areas of the conductors need not comply with 25.8 if specified conditions are met		N/A
	If necessary, electric strength test of 16.3		N/A
25.24	Interconnection cords not detachable without the aid of a tool if compliance with this standard is impaired when they are disconnected	立讯检测股份 Tosting Lab	N/A
25.25	Dimensions of pins that are inserted into socket-outlets compatible with the dimensions of the relevant socket-outlet.		N/A
	Dimensions of pins and engagement face in accordance with the dimensions of the relevant plug in IEC/TR 60083		N/A
26	TERMINALS FOR EXTERNAL CONDUCTORS		
26.1	Appliances provided with terminals or equally effective devices for connection of external conductors		Ρ
Ĭ	Terminals only accessible after removal of a non-detachable cover, except	立讯检测	Р
- Bar In	for class III appliances that do not contain live parts	100	N/A
	Earthing terminals may be accessible if a tool is required to make the connections and means are provided to clamp the wire independently from its connection		N/A
26.2	Appliances with type X attachment and appliances for the connection of cables to fixed wiring provided with terminals in which connections are made by means of screws, nuts or similar devices, unless		N/A





讯检测ALA	IEC 60335-2-12	女讯检测 hat	1. 打形
Clause	Requirement + Test	Result - Remark	Verdict
	the connections are soldered		N/A
	Screws and nuts not used to fix any other component, except		N/A
	internal conductors, if so arranged that they are unlikely to be displaced when fitting the supply conductors		N/A
	If soldered connections used, the conductor so positioned or fixed that reliance is not placed on soldering alone, unless		N/A
E to	barriers provided so that neither clearances nor creepage distances between live parts and other metal parts reduced below the values for supplementary insulation if the conductor becomes free at the soldered joint	LCS Test	N/A
26.3	Terminals for type X attachment and for connection of cables of fixed wiring so constructed that the conductor is clamped between metal surfaces with sufficient contact pressure but without damaging the conductor		N/A
	Terminals fixed so that when the clamping means is	tightened or loosened:	N/A
	- the terminal does not become loose		N/A
山榆测股份	- internal wiring is not subjected to stress	四 检测股份	N/A
CS Testing L	 neither clearances nor creepage distances are reduced below the values in clause 29 	LCS Testing	N/A
	Compliance checked by inspection and by the test of subclause 9.6 of IEC 60999-1, the torque applied being equal to two-thirds of the torque specified (Nm)		N/A
	No deep or sharp indentations of the conductors		N/A
26.4	Terminals for type X attachment, except those having a specially prepared cord and those for the connection of cables of fixed wiring, no special preparation of conductors such as by soldering, use of cable lugs, eyelets or similar, and		N/A
E L	so constructed or placed that conductors prevented from slipping out when clamping screws or nuts are tightened		N/A
26.5	Terminals for type X attachment so located or shielded that if a wire of a stranded conductor escapes, no risk of accidental connection to other parts that result in a hazard		N/A
	Stranded conductor test, 8 mm insulation removed		N/A





	IEC 60335-2-12		
Clause	Requirement + Test	Result - Remark	Verdict
	for class II constructions, between live parts and metal parts separated from accessible metal parts by supplementary insulation only		N/A
26.6	Terminals for type X attachment and for connection of cables of fixed wiring suitable for connection of conductors with cross-sectional area according to table 13; rated current (A); nominal cross-sectional area (mm ²)		N/A
	If a specially prepared cord is used, terminals need only be suitable for that cord		N/A
26.7	Terminals for type X attachment, except in class III appliances not containing live parts, accessible after removal of a cover or part of the enclosure	LOS Test	N/A
26.8	Terminals for the connection of fixed wiring, including the earthing terminal, located close to each other		N/A
26.9	Terminals of the pillar type constructed and located as specified		N/A
26.10	Terminals with screw clamping and screwless terminals not used for flat twin tinsel cords, unless		N/A
加股份	conductors ends fitted with means suitable for screw terminals	- mit RE (5)	N/A
Ha Mang La	Pull test of 5 N to the connection	世 <i></i> <i></i> 	N/A
26.11	For type Y and Z attachment, soldered, welded, crimped or similar connections may be used	Les L	N/A
	For class II appliances, the conductor so positioned or fixed that reliance is not placed on soldering, welding or crimping alone		N/A
	If soldering, welding or crimping alone used, barriers provided so that clearances and creepage distances between live parts and other metal parts are not reduced below the values for supplementary insulation if the conductor becomes free		N/A
27	PROVISION FOR EARTHING		
27.1	Accessible metal parts of class 0I and I appliances permanently and reliably connected to an earthing terminal or earthing contact of the appliance inlet	LCS Tes	N/A
	Earthing terminals and earthing contacts not connected to the neutral terminal		N/A
_	Class 0, II and III appliances have no provision for protective earthing	Class III appliance.	Ρ
	Class II appliances and class III appliances can incorporate an earth for functional purposes		N/A







·开检测HX Ing La	IEC 60335-2-12	+讯检测 ha Lab	计讯检
Clause	Requirement + Test	Result - Remark	Verdict
	Safety extra-low voltage circuits not earthed, unless		N/A
	protective extra-low voltage circuits		N/A
27.2	Clamping means of earthing terminals adequately secured against accidental loosening		N/A
	Terminals for the connection of external equipotential bonding conductors allow connection of conductors of 2,5 to 6 mm ² , and		N/A
T T	do not provide earthing continuity between different parts of the appliance, and	立讯检 制	N/A
ST I	conductors cannot be loosened without the aid of a tool	Les Les To	N/A
	Requirements not applicable to class II appliances and class III appliances that incorporate an earth for functional purposes		N/A
27.3	For a detachable part having an earth connection and being plugged into another part of the appliance, the earth connection is made before and separated after current-carrying connections when removing the part		N/A
讯检测股份	For appliances with supply cords, current-carrying conductors become taut before earthing conductor, if the cord slips out of the cord anchorage	立讯检测股份 Tasting Lab	NA
	Requirements not applicable to class II appliances and class III appliances that incorporate an earth for functional purposes	LCS	NA
*27.4	No risk of corrosion resulting from contact between parts of the earthing terminal and the copper of the earthing conductor or other metal		N/A
	Parts providing earthing continuity, other than parts of a metal frame or enclosure, have adequate resistance to corrosion		N/A
	If of steel, these parts provided with an electroplated coating with a thickness at least 5 μm		N/A
E L	Adequate protection against rusting of parts of coated or uncoated steel, only intended to provide or transmit contact pressure	LCS Test	N/A
	In the body of the earthing terminal is a part of a frame or enclosure of aluminium or aluminium alloys, precautions taken to avoid risk of corrosion		N/A
	Requirements not applicable to class II appliances and class III appliances that incorporate an earth for functional purposes		N/A
27.5	Low resistance of connection between earthing		N/A





	C. Marine .	Page 50 of 104
Hi II	女讯检测 Lab	IEC 60335-2-12
Verdic	Result - Remark	Requirement + Test
N/A		This requirement does not apply to connections providing earthing continuity in the protective extra-low voltage circuit, provided the clearances of basic insulation are based on the rated voltage of the appliance
N/A		Requirements not applicable to class II appliances and class III appliances that incorporate an earth for functional purposes
N/A		Resistance not exceeding 0,1 Ω at the specified low-resistance test (Ω)
N/A	LCS Test	The printed conductors of printed circuit boards not used to provide earthing continuity in hand-held appliances.
N/A		They may be used to provide earthing continuity in other appliances if at least two tracks are used with independent soldering points and the appliance complies with 27.5 for each circuit
N/A		Requirements not applicable to class II appliances and class III appliances that incorporate an earth for functional purposes
		SCREWS AND CONNECTIONS
Ρ	立语检测股份 SolostingLab	Fixings, electrical connections and connections providing earthing continuity withstand mechanical stresses
Ρ	7	Screws not of soft metal liable to creep, such as zinc or aluminium
N/A		Diameter of screws of insulating material min. 3 mm
N/A		Screws of insulating material not used for any electrical connections or connections providing earthing continuity
N/A		Screws used for electrical connections or connections providing earthing continuity screwed into metal
N/A	日本語	Screws not of insulating material if their replacement by a metal screw can impair supplementary or reinforced insulation
N/A		For type X attachment, screws to be removed for replacement of supply cord or for user maintenance, not of insulating material if their replacement by a metal screw impairs basic insulation
Ρ	(see appended table)	For screws and nuts; torque-test as specified in table 14
	(see appended table)	insulation For screws and nuts; torque-test as specified in





	IEC 60335-2-12		
Clause	Requirement + Test	Result - Remark	Verdict
28.2	Electrical connections and connections providing earthing continuity constructed so that contact pressure is not transmitted through non-ceramic insulating material liable to shrink or distort, unless		Р
	there is resiliency in the metallic parts to compensate for shrinkage or distortion of the insulating material		N/A
	This requirement does not apply to electrical connect for which:	tions in circuits of appliances	
Ĭ	- 30.2.2 is applicable and that carry a current not exceeding 0,5 A	拉闲检开	N/A
- CEP LO	- 30.2.3 is applicable and that carry a current not exceeding 0,2 A	The loss	N/A
28.3	Space-threaded (sheet metal) screws only used for electrical connections if they clamp the parts together		N/A
	Thread-cutting (self-tapping) screws and thread rolling screws only used for electrical connections if they generate a full form standard machine screw thread		N/A
讯检测股份	Thread-cutting (self-tapping) screws not used if they are likely to be operated by the user or installer	十.讯检测限(f)	N/A
CS Testi	Thread-cutting, thread rolling and space threaded so connections providing earthing continuity provided it connection:		
	- in normal use,		N/A
	- during user maintenance,		N/A
	- when replacing a supply cord having a type X attachment, or		N/A
	- during installation		N/A
	At least two screws being used for each connection providing earthing continuity, unless		N/A
NSI II	the screw forms a thread having a length of at least half the diameter of the screw	Hot Linkin	N/A
28.4	Screws and nuts that make mechanical connection secured against loosening if they also make electrical connections or connections providing earthing continuity		N/A
	This requirement does not apply to screws in the earthing circuit if at least two screws are used, or		N/A





讯检测版	IEC 60335-2-12	古田检测 lab	计用于
Clause	Requirement + Test	Result - Remark	Verdict
	Rivets for electrical connections or connections providing earthing continuity secured against loosening if the connections are subjected to torsion		N/A
29	CLEARANCES, CREEPAGE DISTANCES AND S		
	Clearances, creepage distances and solid insulation withstand electrical stress		Р
- 1	For coatings used on printed circuits boards to protect the microenvironment (Type 1) or to provide basic insulation (Type 2), annex J applies	打闲检 河	N/A
Contraction of the second	The microenvironment is pollution degree 1 under type 1 protection	LUS TOS	N/A
	For type 2 protection, the spacing between the conductors before the protection is applied is not less than the values specified in Table 1 of IEC 60664-3		N/A
	These values apply to functional, basic, supplementary and reinforced insulation		N/A
29.1	Clearances not less than the values specified in table 16, taking into account the rated impulse voltage for the overvoltage categories of table 15, unless	(see appended table) Only functional insulation necessary.	Ρ
CS Testing	for basic insulation and functional insulation they comply with the impulse voltage test of clause 14	LOSTEST	N/A
	However, if the distances are affected by wear, distortion, movement of the parts or during assembly, the clearances for rated impulse voltages of 1500 V and above are increased by 0,5 mm and the impulse voltage test is not applicable		N/A
	For appliances intended for use at altitudes exceeding 2 000 m, the clearances in Table 16 is increased according to the relevant multiplier values in Table A.2 of IEC 60664-1		N/A
Ţ	Impulse voltage test is not applicable:	立讯检测	N/A
- Bar u	- when the microenvironment is pollution degree 3, or	Les ter	N/A
	- for basic insulation of class 0 and class 0 appliances		N/A
	- to appliances intended for use at altitudes exceeding 2 000 m		N/A
	Appliances are in overvoltage category II		Р



 TRF No. IEC60335_2_12E

 Shenzhen LCS Compliance Testing Laboratory Ltd.

 Add: Room 101, 201, Building A and Room 301, Building C, Juji Industrial Park, Yabianxueziwei, Shajing Street, Bao'an District, Shenzhen, Guangdong, China

 Tel: +(86) 0755-82591330 | E-mail: webmaster@lcs-cert.com | Web: www.lcs-cert.com

 Scan code to check authenticity



NON-

	IEC 60335-2-12		
Clause	Requirement + Test	Result - Remark	Ver
	A force of 30 N is applied to accessible surfaces		F
29.1.1	Clearances of basic insulation withstand the overvoltages, taking into account the rated impulse voltage		N/
	The values of table 16 or the impulse voltage test of clause 14 are applicable	(see appended table)	N/
	Clearance at the terminals of tubular sheathed heating elements may be reduced to 1.0 mm if the microenvironment is pollution degree 1		N/
IS I	Lacquered conductors of windings considered to be bare conductors	LSA 立洲拉河	N/
29.1.2	Clearances of supplementary insulation not less than those specified for basic insulation in table 16	(see appended table)	N/
29.1.3	Clearances of reinforced insulation not less than those specified for basic insulation in table 16, using the next higher step for rated impulse voltage	(see appended table)	N/
田检测股份	For double insulation, with no intermediate conductive part between basic and supplementary insulation, clearances are measured between live parts and the accessible surface, and the insulation system is treated as reinforced insulation	主讯检测股份	N/
29.1.4	Clearances for functional insulation are the largest v	values determined from:	F
	- table 16 based on the rated impulse voltage::	(see appended table)	F
	 table F.7a in IEC 60664-1, frequency not exceeding 30 kHz 		N
	- clause 4 of IEC 60664-4, frequency exceeding 30 kHz		N
	If values of table 16 are largest, the impulse voltage test of clause 14 may be applied instead, unless		N/
	the microenvironment is pollution degree 3, or		N/
NSI I	the distances can be affected by wear, distortion, movement of the parts or during assembly	UST LOST OF	N
14A	However, clearances are not specified if the appliance complies with clause 19 with the functional insulation short-circuited		F
	Lacquered conductors of windings considered to be bare conductors		N/
	However, clearances at crossover points are not measured		N
	Clearance between surfaces of PTC heating elements may be reduced to 1 mm		N/

TRF No. IEC60335_2_12E





-21		IEC 60335-2-12		
	Clause	Requirement + Test	Result - Remark	Verdie
	29.1.5	Appliances having higher working voltages than rate insulation are the largest values determined from:	ed voltage, clearances for basic	N/A
		- table 16 based on the rated impulse voltage		N/A
		- table F.7a in IEC 60664-1, frequency not exceeding 30 kHz		N/A
		- clause 4 of IEC 60664-4, frequency exceeding 30 kHz		N/A
	E to	If clearances for basic insulation are selected from Table F.7a of IEC 60664-1 or clause 4 of IEC 60664-4, the clearances of supplementary insulation are not less than those specified for basic insulation	上	N/A
		If clearances for basic insulation are selected from Table F.7a of IEC 60664-1, the clearances of reinforced insulation dimensioned as specified in Table F.7a are to withstand 160% of the withstand voltage required for basic insulation		N/A
		If clearances for basic insulation are selected from clause 4 of IEC 60664-4, the clearances of reinforced insulation are twice the value required for basic insulation		N/A
11	訊检测度的 cstesting La	If the secondary winding of a step-down transformer is earthed, or if there is an earthed screen between the primary and secondary windings, clearances of basic insulation on the secondary side not less than those specified in table 16, but using the next lower step for rated impulse voltage	立讯检测度份 LCS Testing Lab	N/A
		Circuits supplied with a voltage lower than rated voltage, clearances of functional insulation are based on the working voltage used as the rated voltage in table 15		N/A
	29.2	Creepage distances not less than those appropriate for the working voltage, taking into account the material group and the pollution degree	(see appended table)	Ρ
	IT II	Pollution degree 2 applies, unless	Tilling	Р
	The re	 precautions taken to protect the insulation; pollution degree 1 	100.	N/A
		 insulation subjected to conductive pollution; pollution degree 3 		N/A
		A force of 2 N is applied to bare conductors, other than heating elements		Ρ
F		A force of 30 N is applied to accessible surfaces	1	Р





讯检测股口	IEC 60335-2-12	+ 讯检测 BC Da	* iAK
Clause	Requirement + Test	Result - Remark	Verdic
	In a double insulation system, the working voltage for both the basic and supplementary insulation is taken as the working voltage across the complete double insulation system		N/A
29.2.1	Creepage distances of basic insulation not less than specified in table 17	(see appended table)	N/A
	However, if the working voltage is periodic and has a frequency exceeding 30 kHz, the creepage distances are also determined from table 2 of IEC 60664-4, these values being used if exceeding the values in table 17	立 田檜門	N/A
- Carlo	Except for pollution degree 1, corresponding creepage distance not less than the minimum specified for the clearance in table 16, if the clearance has been checked according to the test of clause 14	LCS T &S	N/A
29.2.2	Creepage distances of supplementary insulation at least those specified for basic insulation in table 17, or	(see appended table)	N/A
	Table 2 of IEC 60664-4, as applicable		N/A
29.2.3	Creepage distances of reinforced insulation at least double those specified for basic insulation in table 17, or	(see appended table)	N/A
Testing La	Table 2 of IEC 60664-4, as applicable	I Williams Lab	N/A
29.2.4	Creepage distances of functional insulation not less than specified in table 18	(see appended table)	P
	However, if the working voltage is periodic and has a frequency exceeding 30 kHz, the creepage distances are also determined from table 2 of IEC 60664-4, these values being used if exceeding the values in table 18		N/A
	Creepage distances may be reduced if the appliance complies with clause 19 with the functional insulation short-circuited		Ρ
29.3	Supplementary and reinforced insulation have adequate thickness, or a sufficient number of layers, to withstand the electrical stresses	近期推測	N/A
	Compliance checked:		N/A
	- by measurement, in accordance with 29.3.1, or		N/A
	- by an electric strength test in accordance with 29.3.2, or		N/A
	 for insulation, other than single layer internal wiring insulation, by an assessment of the thermal quality of the material combined with an electric strength 		N/A





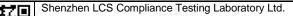
讯检测ngLa	IEC 60335-2-12	立讯检测 Lab	- 九讯检
Clause	Requirement + Test	Result - Remark	Verdict
	for accessible parts of reinforced insulation consisting of a single layer, by measurement in accordance with 29.3.4, or		N/A
	- by an assessment of the thermal quality of the material according to 29.3.3 combined with an electric strength test in accordance with 23.5, for each single layer internal wiring insulation touching each other, or		N/A
- 1	- as specified in subclause 6.3 of IEC 60664-4 for insulation that is subjected to any periodic voltage having a frequency exceeding 30 kHz	立讯检测	N/A
29.3.1	Supplementary insulation have a thickness of at least 1 mm	Los Ten	N/A
	Reinforced insulation have a thickness of at least 2 mm		N/A
29.3.2	Each layer of material withstand the electric strength test of 16.3 for supplementary insulation		N/A
	Supplementary insulation consist of at least 2 layers		N/A
	Reinforced insulation consist of at least 3 layers		N/A
29.3.3	The insulation is subjected to the dry heat test Bb of IEC 60068-2-2, followed by	四位测股份	N/A
CS Testing L	the electric strength test of 16.3	L NS Testing	N/A
	If the temperature rise during the tests of clause 19 does not exceed the value specified in table 3, the test of IEC 60068-2-2 is not carried out	E	N/A
29.3.4	Thickness of accessible parts of reinforced insulation consisting of a single layer not less than specified in table 19		N/A
30	RESISTANCE TO HEAT AND FIRE		
30.1	External parts of non-metallic material,		Р
	parts supporting live parts, and		N/A
T	parts of thermoplastic material providing supplementary or reinforced insulation	立形检测	N/A
	sufficiently resistant to heat	LC0	Р
	Ball-pressure test according to IEC 60695-10-2		Р
	External parts tested at 40 °C plus the maximum temperature rise determined during the test of clause 11, or at 75 °C, whichever is the higher; temperature (°C)	(see appended table)	Р



I



讯检测WAL	IEC 60335-2-12	+ 讯检测 ha Lab	
Clause	Requirement + Test	Result - Remark	Verdict
	Parts supporting live parts tested at 40 °C plus the maximum temperature rise determined during the test of clause 11, or at 125 °C, whichever is the higher; temperature (°C)	(see appended table)	N/A
	Parts of thermoplastic material providing supplementary or reinforced insulation tested at 25 °C plus the maximum temperature rise determined during clause 19, if higher; temperature (°C):	(see appended table)	N/A
30.2	Parts of non-metallic material resistant to ignition and spread of fire	在田楂河	Ρ
- Se u	This requirement does not apply to:	LCS TON	
	parts having a mass not exceeding 0,5 g, provided the cumulative effect is unlikely to propagate flames that originate inside the appliance by propagating flames from one part to another, or		N/A
	decorative trims, knobs and other parts unlikely to be ignited or to propagate flames that originate inside the appliance		N/A
	Compliance checked by the test of 30.2.1, and in addition:		Р
一時測版份	- for attended appliances, 30.2.2 applies	从测服份	N/A
S Testing Lo	- for unattended appliances, 30.2.3 applies	I Murating Law	Р
	For appliances for remote operation, 30.2.3 applies	1	N/A
	For base material of printed circuit boards, 30.2.4 applies		Р
30.2.1	Parts of non-metallic material subjected to the glow-wire test of IEC 60695-2-11 at 550 °C		Р
	However, test not carried out if the material is classified as having a glow-wire flammability index according to IEC 60695-2-12 of at least 550 °C, or		N/A
	the material is classified at least HB40 according to IEC 60695-11-10		N/A
E T	Parts for which the glow-wire test cannot be carried out need to meet the requirements in ISO 9772 for material classified HBF	LCS Test	N/A
30.2.3	Appliances operated while unattended, tested as specified in 30.2.3.1 and 30.2.3.2		Ρ
	The tests are not applicable to conditions as specified:		N/A
30.2.3.1	Parts of non-metallic material supporting connections carrying a current exceeding 0,2 A during normal operation, and		Р





BC



田检测的上	IEC 60335-2-12	大闲枪 Wing Lab	THIT
Clause	Requirement + Test	Result - Remark	Verdic
	parts of non-metallic material, other than small parts, within a distance of 3 mm,		Р
	subjected to the glow-wire test of IEC 60695-2-11 with a test severity of 850 $^\circ\mathrm{C}$		P
	Glow-wire applied to an interposed shielding material, if relevant		N/A
	The glow-wire test is not carried out on parts of material classified as having a glow-wire flammability index according to IEC 60695-2-12 of at least 850 °C	一开检测	N/A
30.2.3.2	Parts of non-metallic material supporting connections, and	LCS Test	Р
	parts of non-metallic material within a distance of 3 mm,		Р
	subjected to glow-wire test of IEC 60695-2-11		Р
	The test severity is:		Р
	 750 °C, for connections carrying a current exceeding 0,2 A during normal operation 		Ρ
	- 650 °C, for other connections		N/A
动检测股份	Glow-wire applied to an interposed shielding material, if relevant	拉用检测股份	N/A
LCS Testing	However, the glow-wire test of 750 °C or 650 °C as on parts of material fulfilling both or either of the foll		N/A
	A glow-wire ignition temperature according to IEC 60695-2-13 of at least:		N/A
	 - 775 °C, for connections carrying a current exceeding 0,2 A during normal operation 		N/A
	- 675 °C, for other connections		N/A
	- a glow-wire flammability index according to IEC 60695-2-12 of at least:		N/A
	- 750 °C, for connections carrying a current exceeding 0,2 A during normal operation	一开枪训	N/A
	- 650 °C, for other connections	ST LCS Test	N/A
	The glow-wire test is also not carried out on small p	arts. These parts are to:	N/A
	 comprise material having a glow-wire ignition temperature of at least 775 °C or 675 °C as appropriate, or 		N/A
	 comprise material having a glow-wire flammability index of at least 750 °C or 650 °C as appropriate, or 		N/A
	- comply with the needle-flame test of annex E, or	1	N/A





Clause	31.01 100	TLVIV sing Lu	TIM'S
	Requirement + Test	Result - Remark	Verdict
	- comprise material classified as V-0 or V-1 according to IEC 60695-11-10		N/A
	The consequential needle-flame test of annex E appendix encroach within the vertical cylinder placed above the zone and on top of the non-metallic parts supporting and parts of non-metallic material within a distance these parts are those:	ne centre of the connection g current-carrying connections,	N/A
- 1	 parts that withstood the glow-wire test of IEC 60695-2-11 of 750 °C or 650 °C as appropriate, but produce a flame that persist longer than 2 s, or 	立讯检查	N/A
La la	 parts that comprised material having a glow-wire flammability index of at least 750 °C or 650 °C as appropriate, or 	LCS Tes	N/A
	 small parts, that comprised material having a glow-wire flammability index of at least 750 °C or 650 °C as appropriate, or 		N/A
	 small parts for which the needle-flame test of annex E was applied, or 		N/A
	 small parts for which a material classification of V-0 or V-1 was applied 		N/A
L·讯检测股份	However, the consequential needle-flame test is no parts, including small parts, within the cylinder that a		N/A
LCS T BE	- parts having a glow-wire ignition temperature of at least 775 °C or 675 °C as appropriate, or	LCS 100	N/A
	 parts comprising material classified as V-0 or V-1 according to IEC 60695-11-10, or 		N/A
	 parts shielded by a flame barrier that meets the needle-flame test of annex E or that comprises material classified as V-0 or V-1 according to IEC 60695-11-10 		N/A
30.2.4	Base material of printed circuit boards subjected to the needle-flame test of annex E		N/A
	Test not applicable to conditions as specified:	PCB: V-0	Р
31	RESISTANCE TO RUSTING		
The c	Relevant ferrous parts adequately protected against rusting	The co	Р
	Tests specified in part 2 when necessary		N/A
*32	RADIATION, TOXICITY AND SIMILAR HAZARDS		-



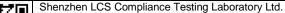


·讯检测 the La	IEC 60335-2-12	古讯检测 lab	- 41
Clause	Requirement + Test	Result - Remark	Ver
	Compliance is checked by the limits or tests specified in part 2, if relevant		N
Α	ANNEX A (INFORMATIVE) ROUTINE TESTS		-
	Description of routine tests to be carried out by the manufacturer		N
В	ANNEX B (NORMATIVE) APPLIANCES POWERED BY RECHARGEABLE	BATTERIES	-
NSI II	The following modifications to this standard are applicable for appliances powered by batteries that are recharged in the appliance	立讯检测 ISG ics Test	N
Lee .	This annex does not apply to battery chargers		N
	Three forms of construction covered:		N
	a) Appliance supplied directly from the supply mains or a renewable energy source, the battery charging circuitry and other supply unit circuitry incorporated within the appliance		N
	b) The part of the appliance incorporating the battery is supplied from the supply mains or a renewable energy source, via a detachable supply unit. The battery charging circuitry is incorporated within the part of the appliance containing the battery	立讯检测服份	N
LC0 .	c) The part of the appliance incorporating the battery is supplied from the supply mains or a renewable energy source, via a detachable supply unit. The battery charging circuitry is incorporated within the detachable supply unit	100	N
3.1.9	Appliance operated under the following conditions:		Ν
	 the appliance, supplied by its fully charged battery, operated as specified in relevant part 2 		N
	 the battery is charged, the battery being initially discharged to such an extent that the appliance cannot operate 		N
E to	- f possible, the appliance is supplied from the supply mains through its battery charger, the battery being initially discharged to such an extent that the appliance cannot operate. The appliance is operated as specified in relevant part 2		N
	- if the appliance incorporates inductive coupling between two parts that are detachable from each other, the appliance is supplied from the supply mains with the detachable part removed		N
3.6.2	Part to be removed in order to discard the battery		N





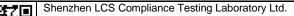
	IEC 60335-2-12		
Clause	Requirement + Test	Result - Remark	Verdict
5.B.101	Appliances supplied from the supply mains tested as specified for motor-operated appliances		N/A
7.1	Battery compartment for batteries intended to be replaced by the user, marked with battery voltage (V) and polarity of the terminals:		N/A
	The positive terminal indicated by symbol IEC 60417-5005 and the negative terminal by symbol IEC 60417-5006		N/A
	Appliances intending to be supplied from a detachable supply unit marked with symbol IEC 60417-6181 and its type reference along with symbol ISO 7000-0790 (2004-01), or	立 新始刊 LCS Test	N/A
	use only with <model designation=""> supply unit:</model>		N/A
7.6	Symbols 60417-5005 and IEC 60417-5006		N/A
7.12	The instructions give information regarding charging		N/A
	The instructions for appliances incorporating batteries intended to be replaced by the user includes required information		N/A
	Instructions for appliances containing non user-repl substance of the following:	aceable batteries state the	N/A
i讯检测 ^{BZL} cs ^{TestingLa}	This appliance contains batteries that are only replaceable by skilled persons	立洲拉利BLab	N/A
	Instructions for appliances containing non-replacea substance of the following:	ble batteries shall state the	N/A
	This appliance contains batteries that are non-replaceable		N/A
	For appliances intending to be supplied from a deta purposes of recharging the battery, the type reference is stated along with the following:		N/A
	WARNING: For the purposes of recharging the battery, only use the detachable supply unit provided with this appliance		N/A
NSI II	If the symbol for detachable supply unit is used, its meaning is explained	15日本市地部	N/A
7.15	Markings placed on the part of the appliance connected to the supply mains	The	N/A
	The type reference of the detachable supply unit is placed in close proximity to the symbol		N/A
8.2	Appliances having batteries that according to the instruction may be replaced by the user need only have basic insulation between live parts and the		N/A







·訊检 jung La	IEC 60335-2-12	tr 讯检 wing Lab	- 九讯检
Clause	Requirement + Test	Result - Remark	Verdict
	If the appliance can be operated without batteries, double or reinforced insulation required		N/A
11.7	The battery is charged for the period stated in the instructions or 24 h		N/A
11.8	Temperature rise of the battery surface does not exceed the limit in the battery manufacturer's specification; measured (K); limit (K)		N/A
	If no limit specified, the temperature rise does not exceed 20 K; measured (K):		N/A
19.1	Appliances subjected to tests of 19.B.101, 19.B.102 and 19.B.103	KST TCS Test	N/A
19.10	Not applicable		N/A
19.B.101	Appliances supplied at rated voltage for 168 h, the battery being continually charged		N/A
19.B.102	For appliances having batteries that can be removed without the aid of a tool, short-circuit of the terminals of the battery, the battery being fully charged,		N/A
19.B.103	Appliances having batteries replaceable by the user supplied at rated voltage under normal operation with the battery removed or in any position allowed by the construction	可檢測股份	N/A
19.13	The battery does not rupture or ignite	ICS Testing La	N/A
21.B.101	Appliances having pins for insertion into socket-outlets have adequate mechanical strength	L.	N/A
	Part of the appliance incorporating the pins subjecte 2, of IEC 60068-2-31, the number of falls being:	ed to the free fall test, procedure	N/A
	- 100, if the mass of the part does not exceed 250 g (g)		N/A
	- 50, if the mass of the part exceeds 250 g		N/A
	After the test, the requirements of 8.1, 15.1.1, 16.3 and clause 29 are met		N/A
22.3	Appliances having pins for insertion into socket-outlets tested as fully assembled as possible	Les test	N/A
25.13	An additional lining or bushing not required for interconnection cords in class III appliances or class III constructions operating at safety extra-low voltage not containing live parts		N/A
30.2	For parts of the appliance connected to the supply mains during the charging period, 30.2.3 applies		N/A
	For other parts, 30.2.2 applies		N/A







IEC 60335-2-12		
Requirement + Test	Result - Remark	Verdict
ANNEX C (NORMATIVE) AGEING TEST ON MOTORS		
Tests, as described, carried out when doubt with regard to the temperature classification of the insulation of a motor winding		N/A
Test conditions as specified		N/A
ANNEX D (NORMATIVE) THERMAL MOTOR PROTECTORS		
Applicable to appliances having motors that incorporate thermal motor protectors necessary for compliance with the standard	151 LOS TOS	N/A
Test conditions as specified		N/A
ANNEX E (NORMATIVE) NEEDLE-FLAME TEST		
Needle-flame test carried out in accordance with IEC following modifications:	C 60695-11-5, with the	N/A
Severities		N/A
The duration of application of the test flame is $30 \text{ s} \pm 1 \text{ s}$		N/A
Test procedure	. or th	N/A
The specimen so arranged that the flame can be applied to a vertical or horizontal edge as shown in the examples of figure 1	立訊他的 Lab	N/A
The first paragraph does not apply		N/A
If possible, the flame is applied at least 10 mm from a corner		N/A
The test is carried out on one specimen		N/A
If the specimen does not withstand the test, the test may be repeated on two additional specimens, both withstanding the test		N/A
Evaluation of test results	<u> </u>	N/A
The duration of burning not exceeding 30 s	- nthi	N/A
However, for printed circuit boards, the duration of burning not exceeding 15 s	LOS Tes	N/A
ANNEX F (NORMATIVE) CAPACITORS		
radio interference suppression or voltage dividing, c	comply with the following	N/A
Terms and definitions		N/A
	ANNEX C (NORMATIVE) AGEING TEST ON MOTORS Tests, as described, carried out when doubt with regard to the temperature classification of the insulation of a motor winding Test conditions as specified ANNEX D (NORMATIVE) THERMAL MOTOR PROTECTORS Applicable to appliances having motors that incorporate thermal motor protectors necessary for compliance with the standard Test conditions as specified ANNEX E (NORMATIVE) NEEDLE-FLAME TEST Needle-flame test carried out in accordance with IEC following modifications: Severities The duration of application of the test flame is 30 s ± 1 s Test procedure The specimen so arranged that the flame can be applied to a vertical or horizontal edge as shown in the examples of figure 1 The first paragraph does not apply If possible, the flame is applied at least 10 mm from a corner The test is carried out on one specimen If the specimen does not withstand the test, the test may be repeated on two additional specimens, both withstanding the test Evaluation of burning not exceeding 30 s However, for printed circuit boards, the duration of burning not exceeding 15 s ANNEX F (NORMATIVE) CAPACITORS Capacitors likely to be permanently subjected to the radio interference suppression or voltage dividing, c clauses of IEC 60384-14, with the following modifica	ANNEX C (NORMATIVE) AGEING TEST ON MOTORS Tests, as described, carried out when doubt with regard to the temperature classification of the insulation of a motor winding Test conditions as specified ANNEX D (NORMATIVE) THERMAL MOTOR PROTECTORS Applicable to appliances having motors that incorporate thermal motor protectors necessary for compliance with the standard Test conditions as specified ANNEX E (NORMATIVE) THERMAL MOTOR PROTECTORS Needle-flame test carried out in accordance with IEC 60695-11-5, with the following modifications: Severities The duration of application of the test flame is 30 s ± 1 s Test procedure The specimen so arranged that the flame can be applied to a vertical or horizontal edge as shown in the examples of figure 1 The first paragraph does not apply If possible, the flame is applied at least 10 mm from a corner The test is carried out on one specimen If the specimen does not withstand the test, the test may be repeated on two additional specimens, both withstanding the test Evaluation of burning not exceeding 30 s However, for printed circuit boards, the duration of burning not exceeding 15 s ANNEX F (NORMATIVE) CAPACITORS Capacitors likely to be permanently subjected to the supply voltage, and used for radio interference suppression or voltage dividing, comply with the following clauses of IEC 60384-14, with the followin



	IEC 60335-2-12		
Clause	Requirement + Test	Result - Remark	Verdict
1.5.4	This subclause is applicable		N/A
1.6	Marking		N/A
	Items a) and b) are applicable		N/A
3.4	Approval testing		N/A
3.4.3.2	Table 3 is applicable as described		N/A
4.1	Visual examination and check of dimensions	·	N/A
	This subclause is applicable		N/A
4.2	Electrical tests	一田位司	N/A
4.2.1	This subclause is applicable	ST LCS Tes	N/A
4.2.5	This subclause is applicable		N/A
4.2.5.2	Only table 11 is applicable		N/A
	Values for test A apply		N/A
	However, for capacitors in heating appliances the values for test B or C apply		N/A
4.12	Damp heat, steady state		N/A
	This subclause is applicable		N/A
一位测股份	Only insulation resistance and voltage proof are checked	市物理股份	N/A
4.13	Impulse voltage	L Milesting L	N/A
	This subclause is applicable	T I	N/A
4.14	Endurance		N/A
	Subclauses 4.14.1, 4.14.3, 4.14.4 and 4.14.7 are applicable		N/A
4.14.7	Only insulation resistance and voltage proof are checked		N/A
	No visible damage		N/A
4.17	Passive flammability test		N/A
	This subclause is applicable		N/A
4.18	Active flammability test	Titles	N/A
- CEA IN	This subclause is applicable		N/A
G	ANNEX G (NORMATIVE) SAFETY ISOLATING TRANSFORMERS		
	The following modifications to this standard are app transformers:	licable for safety isolating	N/A
7	Marking and instructions		N/A







	IEC 60335-2-12		
Clause	Requirement + Test	Result - Remark	Verdic
	- name, trademark or identification mark of the manufacturer or responsible vendor:		N/A
	- model or type reference:		N/A
17	Overload protection of transformers and associated	circuits	N/A
	Fail-safe transformers comply with subclause 15.5 of IEC 61558-1		N/A
22	Construction		N/A
	Subclauses 19.1 and 19.1.2 of IEC 61558-2-6 are applicable	一田松川	N/A
29	Clearances, creepage distances and solid insulation	ST LCS Test	N/A
29.1, 29.2, 29.3	The distances specified in items 2a, 2c and 3 in table 13 of IEC 61558-1 apply		N/A
	For insulated winding wires complying with subclause 19.12.3 of IEC 61558-1 there are no requirements for clearances or creepage distances		N/A
	For windings providing reinforced insulation, the distance specified in item 2c of table 13 of IEC 61558-1 is not assessed		N/A
	For safety isolating transformers subjected to periodic voltages with a frequency exceeding 30 kHz, the clearances, creepage distances and solid insulation values specified in IEC 60664-4 are applicable, if greater than the values specified in items 2a, 2c and 3 in table 13 of IEC 61558-1	立訊检測股份 LCS Testing Lab	N/A
н	ANNEX H (NORMATIVE) SWITCHES		
	Switches comply with the following clauses of IEC 6	1058-1, as modified below:	N/A
	The tests of IEC 61058-1 carried out under the conditions occurring in the appliance		N/A
	Before being tested, switches are operated 20 times without load		N/A
8	Marking and documentation		N/A
- 11	Switches are not required to be marked	立讯检测	N/A
Et u	However, a switch that can be tested separately from the appliance marked with the manufacturer's name or trade mark and the type reference	Los Tes	N/A
13	Mechanism		N/A
	The tests may be carried out on a separate sample		N/A
15	Insulation resistance and dielectric strength		N/A
15.1	Not applicable		N/A
15.2	Not applicable		N/A





田检测服物	IEC 60335-2-12	+讯检测 服 th	+ ift
Clause	Requirement + Test	Result - Remark	Verdict
15.3	Applicable for full disconnection and micro-disconnection		N/A
17	Endurance		N/A
	Compliance is checked on three separate appliances or switches		N/A
	For 17.2.4.4, the number of cycles declared according to 7.1.4 is 10 000, unless		N/A
	otherwise specified in 24.1.3 of the relevant part 2 of IEC 60335		N/A
TE I	Switches for operation under no load and which can be operated only by a tool, and	LCS Tes	N/A
	switches operated by hand that are interlocked so that they cannot be operated under load,		N/A
	are not subjected to the tests		N/A
	However, switches without this interlock are subjected to the test of 17.2.4.4 for 100 cycles of operation		N/A
	Subclauses 17.2.2 and 17.2.5.2 not applicable		N/A
田检测股份	The ambient temperature during the test is that occurring in the appliance during the test of clause 11 in IEC 60335-1	いれた利用した	N/A
LCS Testing	The temperature rise of the terminals not more than 30 K above the temperature rise measured in clause 11 of IEC 60335-1 (K)	LCSTesting	N/A
20	Clearances, creepage distances, solid insulation an assemblies	d coatings of rigid printed board	N/A
	Clause 20 is applicable to clearances across full disconnection and micro-disconnection		N/A
	It is also applicable to creepage distances for functional insulation, across full disconnection and micro-disconnection, as stated in Table 24		N/A
I	ANNEX I (NORMATIVE) MOTORS HAVING BASIC INSULATION THAT IS RATED VOLTAGE OF THE APPLIANCE	INADEQUATE FOR THE	
LEA II	The following modifications to this standard are app insulation that is inadequate for the rated voltage of		N/A
8	Protection against access to live parts		N/A
8.1	Metal parts of the motor are considered to be bare live parts		N/A
11	Heating		N/A
11.3	The temperature rise of the body of the motor is determined instead of the temperature rise of the windings		N/A



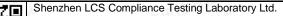


讯检测 INA	IEC 60335-2-12	古讯检测 Lab	
Clause	Requirement + Test	Result - Remark	Verdict
11.8	The temperature rise of the body of the motor, where in contact with insulating material, not exceeding values in table 3 for the relevant insulating material		N/A
16	Leakage current and electric strength		N/A
16.3	Insulation between live parts of the motor and its other metal parts is not subjected to the test		N/A
19	Abnormal operation		N/A
19.1	The tests of 19.7 to 19.9 are not carried out	J. a.	N/A
19.1.101	Appliance operated at rated voltage with each of the	following fault conditions:	N/A
	- short circuit of the terminals of the motor, including any capacitor incorporated in the motor circuit		N/A
	- short circuit of each diode of the rectifier		N/A
	- open circuit of the supply to the motor		N/A
	- open circuit of any parallel resistor, the motor being in operation		N/A
	Only one fault simulated at a time, the tests carried out consecutively		N/A
22	Construction	. 115	N/A
22.I.101	For class I appliances incorporating a motor supplied by a rectifier circuit, the d.c. circuit being insulated from accessible parts of the appliance by double or reinforced insulation	立訊检測展切 LCS Testing Lab	N/A
	Compliance checked by the tests specified for double and reinforced insulation		N/A
J	ANNEX J (NORMATIVE) COATED PRINTED CIRCUIT BOARDS		
	Testing of protective coatings of printed circuit board with IEC 60664-3 with the following modifications:	Is carried out in accordance	N/A
5.7	Conditioning of the test specimens		N/A
101	When production samples are used, three samples of the printed circuit board are tested		N/A
5.7.1	Cold	ST LOS Tes	N/A
12-	The test is carried out at -25 °C		N/A
5.7.3	Rapid change of temperature		N/A
	Severity 1 is specified		N/A
5.9	Additional tests		N/A
	This subclause is not applicable		N/A





	IEC 60335-2-12		
Clause	Requirement + Test	Result - Remark	Verdict
	The information on overvoltage categories is extracted from IEC 60664-1		Р
	Overvoltage category is a numeral defining a transient overvoltage condition		Р
	Equipment of overvoltage category IV is for use at the origin of the installation		N/A
	Equipment of overvoltage category III is equipment in fixed installations and for cases where the reliability and the availability of the equipment is subject to special requirements	Totan .	N/A
	Equipment of overvoltage category II is energy consuming equipment to be supplied from the fixed installation	LCS Test	Ρ
	If such equipment is subjected to special requirements with regard to reliability and availability, overvoltage category III applies		N/A
	Equipment of overvoltage category I is equipment for connection to circuits in which measures are taken to limit transient overvoltages to an appropriate low level		N/A
L	ANNEX L (INFORMATIVE) GUIDANCE FOR THE MEASUREMENT OF CLEAD DISTANCES	RANCES AND CREEPAGE	
CS Testin	Information for the determination of clearances and creepage distances	LCSTEST	Р
М	ANNEX M (NORMATIVE) POLLUTION DEGREE		
	The information on pollution degrees is extracted from IEC 60664-1		Р
	Pollution		Р
	The microenvironment determines the effect of pollution on the insulation, taking into account the macroenvironment		Ρ
Ĭ	Means may be provided to reduce pollution at the insulation by effective enclosures or similar	立田檜市	Р
	Minimum clearances specified where pollution may be present in the microenvironment	- Loo	Р
	Degrees of pollution in the microenvironment		Р
	For evaluating creepage distances, the following demicroenvironment are established:	grees of pollution in the	Р
	- pollution degree 1: no pollution or only dry, non-conductive pollution occurs. The pollution has		N/A







	IEC 60335-2-12		
Clause	Requirement + Test	Result - Remark	Verdict
	 pollution degree 2: only non-conductive pollution occurs, except that occasionally a temporary conductivity caused by condensation is to be expected 		Р
	 pollution degree 3: conductive pollution occurs or dry non-conductive pollution occurs that becomes conductive due to condensation that is to be expected 		N/A
1	 pollution degree 4: the pollution generates persistent conductivity caused by conductive dust or by rain or snow 	古讯检测	N/A
N	ANNEX N (NORMATIVE) PROOF TRACKING TEST		
	The proof tracking test is carried out in accordance following modifications:	with IEC 60112 with the	Ρ
7	Test apparatus		Р
7.3	Test solutions		Р
	Test solution A is used		Р
10	Determination of proof tracking index (PTI)		Р
10.1	Procedure	-14	Р
讯检测股切	The proof voltage is 100 V, 175 V, 400 V or 600 V	175V	Ρ
.00	The test is carried out on five specimens	100	Р
	In case of doubt, additional test with proof voltage reduced by 25 V, the number of drops increased to 100		N/A
10.2	Report		Р
	The report states if the PTI value was based on a test using 100 drops with a test voltage of (PTI-25) V		N/A
0	ANNEX O (INFORMATIVE) SELECTION AND SEQUENCE OF THE TESTS OF	F clause 30	
	Description of tests for determination of resistance to heat and fire	NSA 1CS TOS	Ρ
Р	ANNEX P (INFORMATIVE) GUIDANCE FOR THE APPLICATION OF THIS ST USED IN WARM DAMP EQUABLE CLIMATES	ANDARD TO APPLIANCES	





讯检测版	IEC 60335-2-12		
Clause	Requirement + Test	Result - Remark	Verdict
	Modifications may also be applied to class I applian exceeding 150 V, intended to be used in countries I that are marked with symbol IEC 60417-6332, if I supply mains that excludes the protective earthing o	having a tropical climate and liable to be connected to a	N/A
5.7	The ambient temperature for the tests of clauses 11 and 13 is 40 + $3/0$ °C		N/A
7.1	The appliance marked with the letters IEC 60417-6332		N/A
7.12	The instructions state that the appliance is to be supplied through a residual current device (RCD) having a rated residual operating current not exceeding 30 mA	上 LCS Test	N/A
	The instructions state that the appliance is considered to be suitable for use in countries having a warm damp equable climate, but may also be used in other countries		N/A
	If symbol IEC 60417-6332 is used, its meaning is explained		N/A
11.8	The values of Table 3 are reduced by 15 K		N/A
13.2	The leakage current for class I appliances not exceeding 0,5 mA		N/A
15.3	The value of t is 37 °C	山市位利用行	N/A
16.2	The leakage current for class I appliances not exceeding 0,5 mA (mA):	LCS Testing	N/A
19.13	The leakage current test of 16.2 is applied in addition to the electric strength test of 16.3		N/A
Q	ANNEX Q (INFORMATIVE) SEQUENCE OF TESTS FOR THE EVALUATION	OF ELECTRONIC CIRCUITS	
	Description of tests for appliances incorporating ele	ectronic circuits	N/A
R	ANNEX R (NORMATIVE) SOFTWARE EVALUATION		
NS II	Programmable electronic circuits requiring software incorporating measures to control the fault/error conditions specified in table R.1 or R.2 validated in accordance with the requirements of this annex	-11	N/A
R.1	Programmable electronic circuits using software		N/A
	Programmable electronic circuits requiring software incorporating measures to control the fault/error conditions specified in table R.1 or R.2 constructed so that the software does not impair compliance with the requirements of this standard		N/A
R.2	Requirements for the architecture		N/A







Lift the ing La	IEC 60335-2-12		
Clause	Requirement + Test	Result - Remark	Verdi
	Programmable electronic circuits requiring software incorporating measures to control the fault/error conditions specified in table R.1 or R.2 use measures to control and avoid software-related faults/errors in safety-related data and safety-related segments of the software		N/A
R.2.1.1	Programmable electronic circuits requiring software control the fault/error conditions specified in table R structures:		N/A
- 11	- single channel with periodic self-test and monitoring	一世現地形	N/A
1 ST L	- dual channel (homogenous) with comparison	ST LCS Tes	N/A
	- dual channel (diverse) with comparison		N/A
	Programmable electronic circuits requiring software control the fault/error conditions specified in table R structures:		N/A
	- single channel with functional test		N/A
	- single channel with periodic self-test		N/A
	- dual channel without comparison		N/A
R.2.2	Measures to control faults/errors		N/A
R.2.2.1	When redundant memory with comparison is provided on two areas of the same component, the data in one area is stored in a different format from that in the other area	立訊检测版 ^{D3} LCS Testing Lab	N/A
R.2.2.2	Programmable electronic circuits with functions requiring software incorporating measures to control the fault/error conditions specified in table R.2 and that use dual channel structures with comparison, have additional fault/error detection means for any fault/errors not detected by the comparison		N/A
R.2.2.3	For programmable electronic circuits with functions requiring software incorporating measures to control the fault/error conditions specified in table R.1 or R.2, means are provided for the recognition and control of errors in transmissions to external safety-related data paths	LCS Test	N/A
R.2.2.4	For programmable electronic circuits with functions requiring software incorporating measures to control the fault/error conditions specified in table R.1 or R.2, the programmable electronic circuits incorporate measures to address the fault/errors in safety-related segments and data indicated in table R.1 and R.2 as appropriate		N/A





HANNER	IEC 60335-2-12	古田检测 Retab	THE
Clause	Requirement + Test	Result - Remark	Verdic
R.2.2.5	For programmable electronic circuits with functions requiring software incorporating measures to control the fault/error conditions specified in table R.1 or R.2, detection of a fault/error occur before compliance with clause 19 is impaired		N/A
R.2.2.6	The software is referenced to relevant parts of the operating sequence and the associated hardware functions		N/A
R.2.2.7	Labels used for memory locations are unique		N/A
R.2.2.8	The software is protected from user alteration of safety-related segments and data	立讯检7	N/A
R.2.2.9	Software and safety-related hardware under its control is initialized and terminates before compliance with clause 19 is impaired	Test too	N/A
R.3	Measures to avoid errors		N/A
R.3.1	General		N/A
	For programmable electronic circuits with functions measures to control the fault/error conditions specifi following measures to avoid systematic fault in the s	ed in table R.1 or R.2, the	N/A
讯检测股份 csTestingLa	Software that incorporates measures used to control the fault/error conditions specified in table R.2 is inherently acceptable for software required to control the fault/error conditions specified in table R.1	立讯检测版份 LCS Testing Lab	N/A
R.3.2	Specification	2	N/A
R.3.2.1	Software safety requirements:	Software Id:	N/A
	The specification of the software safety requirements includes the descriptions listed		N/A
R.3.2.2	Software architecture		N/A
R.3.2.2.1	The specification of the software architecture includes the aspects listed - techniques and measures to control software faults/errors (refer to R.2.2);	Document ref. No:	N/A
	- interactions between hardware and software;	立讯检 》	
	- partitioning into modules and their allocation to the specified safety functions;	LCS Test	
	- hierarchy and call structure of the modules (control flow);		
	- interrupt handling;		
	data flow and rostrictions on data access:		
	 data flow and restrictions on data access; architecture and storage of data; 		





-T the TUILEY I	IEC 60335-2-12	n the mar ab	to.
Clause	Requirement + Test	Result - Remark	Verdict
R.3.2.2.2	The architecture specification is validated against the specification of the software safety requirements by static analysis		N/A
R.3.2.3	Module design and coding		N/A
R.3.2.3.1	Based on the architecture design, software is suitably refined into modules		N/A
	Software module design and coding is implemented in a way that is traceable to the software architecture and requirements		N/A
R.3.2.3.2	Software code is structured	- 北讯检测	N/A
R.3.2.3.3	Coded software is validated against the module specification by static analysis	Los Tes	N/A
	The module specification is validated against the architecture specification by static analysis		N/A
R.3.3.3	Software validation	_1	N/A
	The software is validated with reference to the requirements of the software safety requirements specification		N/A
	Compliance is checked by simulation of:		N/A
NR 4	- input signals present during normal operation		N/A
讯检测DA	- anticipated occurrences	ti田检测 Lab	N/A
CSTES	- undesired conditions requiring system action	LCS Tes	N/A*







TRF No. IEC60335_2_12E



Shenzhen LCS Compliance Testing Laboratory Ltd. Add: Room 101, 201, Building A and Room 301, Building C, Juji Industrial Park, Yabianxueziwei, Shajing Street, Bao'an District, Shenzhen, Guangdong, China Tel: +(86) 0755-82591330 | E-mail: webmaster@lcs-cert.com | Web: www.lcs-cert.com Scan code to check authenticity

I



REPORT NO.: LCSA041923143S

Clause	Requirement	+ Test	Result -	Remark		Verdict
	T ,	ABLE R.1 [°] – GENERAL FAULT/	ERROR CON	DITIONS		
Component a	Fault/error	Acceptable measures ^{b, c}	Definitions	Document reference for applied measure	Document reference for applied test	Ver-d ict
I CPU I.1 Registers	Stuck at	Functional test, or periodic self-test using either: - static memory test, or - word protection with	H.2.16.5 H.2.16.6 H.2.19.6 H.2.19.8.2		立开检测器	N/A
Les re	10	single bit redundancy	11.2.10.0.2	V	LCS	
1.2 VOID						N/A
1.3 Programme counter	Stuck at	Functional test, or Periodic self-test, or Independent time-slot monitoring, or Logical monitoring of the programme sequence	H.2.16.5 H.2.16.6 H.2.18.10.4 H.2.18.10.2			N/A
2 Interrupt handling and execution	No interrupt or too frequent interrupt	Functional test, or time-slot monitoring	H.2.16.5 H.2.18.10.4	服份 mgLab	E	N/A
3 Clock	Wrong frequency (for quartz synchroniz ed clock: harmonics/ sub-harmo nics only)	Frequency monitoring, or time slot monitoring	H.2.18.10.1 H.2.18.10.4			N/A
4. Memory						N/A
4.1 Invariable memory	All single bit faults	Periodic modified checksum, or multiple checksum, or word protection with single bit redundancy	H.2.19.3.1 H.2.19.3.2 H.2.19.8.2	E	立讯检测器 LCS Testing	(f) Lab
4.2 Variable memory	DC fault	Periodic static memory test, or word protection with single bit redundancy	H.2.19.6 H.2.19.8.2			N/A





Li用检测 ing L	ab	IEC 60335-2-1	A the Wind Lab			
Clause	Requirement	+ Test	Result - Remark		Verdi	
4.3 Addressing (relevant to variable and invariable memory)		Word protection with single bit redundancy including the address	H.2.19.8.2			N/
5 Internal data path	Stuck at	Word protection with single bit redundancy	H.2.19.8.2			N/
5.1 VOID	· · · · · · · · · · · · · · · · · · ·	古语检测图	Lab		大讯检测的	N/
5.2 Addressing	Wrong address	Word protection with single bit redundancy including the address	H.2.19.8.2	E	LCSTEST	N/
6 External communication	Hamming distance 3 at	Word protection with multi-bit redundancy, or CRC – single work, or Transfer redundancy, or Protocol test	H.2.19.8.1 H.2.19.4.1 H.2.18.2.2 H.2.18.14			N/
6.1 VOID						N/
6.2 VOID						N/
6.3 Timing	Wrong point in time Wrong sequence	Time-slot monitoring, or scheduled transmission Time-slot and logical monitoring, or comparison of redundant communication channels by either: - reciprocal comparison - independent hardware comparator Logical monitoring, or time-slot monitoring, or Scheduled transmission	H.2.18.10.4 H.2.18.18 H.2.18.10.3 H.2.18.15 H.2.18.3 H.2.18.10.2 H.2.18.10.2 H.2.18.10.4 H.2.18.18 H.2.18.13	Ing Lab		N/
/ Input/outpu periphery		Plausibility check	H.2.18.13	E	LCS Testing	N/
7.1 VOID						N/
7.2 Analog I/O 7.2.1 A/D and D/A- converter	Fault conditions specified in 19.11.2	Plausibility check	H.2.18.13			N/

TRF No. IEC60335_2_12E





Page 76 of 104

		IEC 6	0335-2-12		
Clause	Requirement	+ Test	Result	- Remark	Verdic
7.2.2 Analog multiplexer	Wrong addressing	Plausibility check	H.2.18.13		N/A
8 VOID					N/A
9 Custom chips ^d e.g. ASIC, GAL, gate array		Periodic self-test	H.2.16.6		N/A

^{b)} For each sub-function in the table, the Table R.2 measure will cover the software fault/error.
 ^{c)} Where more than one measure is given for a sub-function, these are alternatives.
 ^{d)} To be divided as necessary by the manufacturer into sub-functions.
 ^{e)} Table R.1 is applied according to the requirements of R.1 to R.2.2.9 inclusive.

S	ANNEX S (NORMATIVE) BATTERY OPERATED APPLIANCES POWERED BY BATTERIES THAT ARE NON-RECHARGEABLE OR NOT RECHARGED IN THE APPLIANCE				
L讯检测版 Parting La	The following modifications to this standard are applicable for battery-operated appliances where the batteries are either non-rechargeable (primary batteries), or	立所推测 Maching Lab	N/A		
	rechargeable batteries (secondary batteries) that are not recharged in the appliance		N/A		
5.8.1	If the supply terminals for the connection of the battery have no indication of polarity, the more unfavourable polarity is applied		N/A		
5.S.101	Appliances intended for use with a battery box are tested with the battery box supplied with the appliance or with the battery box recommended in the instructions		N/A		
5.S.102	Appliances are tested as motor-operated appliances.	上课检测	N/A		
7.1	Appliances marked with the battery voltage (V) and the polarity of the terminals, unless	The co	N/A		
	the polarity is irrelevant		N/A		
	Appliances also marked with:		N/A		
	- name, trade mark or identification mark of the manufacturer or responsible vendor		N/A		
	- model or type reference:		N/A		

TRF No. IEC60335_2_12E


Shenzhen LCS Compliance Testing Laboratory Ltd.







HANNER	IEC 60335-2-12	+ HA MINE IN	上讯馆
Clause	Requirement + Test	Result - Remark	Verdict
	- IP number according to degree of protection against ingress of water, other than IPX0		N/A
	- type reference of battery or batteries:		N/A
	If relevant, the positive terminal is indicated by the symbol IEC 60417-5005 and the negative terminal by the symbol IEC 60417-5006		N/A
	If appliances use more than one battery, they are marked to indicate correct polarity connection of the batteries		N/A
7.6	Additional symbols	立讯检测	N/A
7.12	The instructions contain the following, as applicable	ST LOSTes	N/A
	- the types of batteries that may be used:		N/A
	- how to remove and insert the batteries		N/A
	 non-rechargeable batteries are not to be recharged 		N/A
	 rechargeable batteries are to be removed from the appliance before being charged 		N/A
	 different types of batteries or new and used batteries are not to be mixed 		N/A
讯检测股份	 batteries are to be inserted with the correct polarity 	在訊检測股份 ting_ab	N/A
Ce Jes	- exhausted batteries are to be removed from the appliance and safely disposed of	LCS 10	N/A
	- if the appliance is to be stored unused for a long period, the batteries are removed		N/A
	- the supply terminals are not to be short-circuited		N/A
11.5	Appliances are supplied with the most unfavourable	supply voltage between	N/A
	- 0,55 and 1,0 times the battery voltage, if the appliance can be used with non-rechargeable batteries		N/A
I II	- 0,75 and 1,0 times battery voltage, if the appliance is designed for use with rechargeable batteries only	立 讯检测	N/A
The re	The values specified in Table S.101 for the internal resistance per cell of the battery is taken into account	The real	N/A
19.1	The tests are carried out with the battery fully charged unless otherwise specified		N/A
19.13	The battery does not rupture or ignite		N/A







HATTHERE	IEC 60335-2-12	+ 讯检测 Bellab	THE
Clause	Requirement + Test	Result - Remark	Verdic
19.S.101	Appliances are supplied with the voltage specified in 11.5. The supply terminals having an indication of polarity are connected to the opposite polarity, unless		N/A
	such a connection is unlikely to occur due to the construction of the appliance		N/A
19.S.102	For appliances with provision for multiple batteries, one or more of the batteries are reversed and the appliance is operated, if reversal of batteries is allowed by the construction		N/A
25.5	The flexible leads or flexible cord used to connect an external battery or battery box in is connected to the appliance by a type X attachment	Los Test	N/A
25.13	This requirement is not applicable to the flexible leads or flexible cord connecting external batteries or a battery box with an appliance		N/A
25.S.101	Appliances have suitable means for connection of the battery. If the type of battery is marked on the appliance, the means of connection is suitable for this type of battery		N/A
26.5	Terminal devices in an appliance for the connection of the flexible leads or flexible cord connecting an external battery or battery box are so located or shielded that there is no risk of accidental connection between supply terminals	立計检測提的 LCS Testing Lab	N/A
30.2.3.2	There is no battery in the area of the vertical cylinder used for the consequential needle flame test, unless		N/A
	the battery is shielded by a barrier that meets the needle flame test of Annex E, or		N/A
	that comprises material classified as V-0 or V-1 according to IEC 60695-11-10		N/A
т	ANNEX T (NORMATIVE) UV-C RADIATION EFFECT ON NON-METALLIC N	IATERIALS	
E to	Requirements for non-metallic materials subject to direct or reflected UV-C radiation exposure and whose mechanical and electrical properties are relied upon for compliance with the	LCS Tes	N/A
	Does not apply to glass, ceramic and similar materials		N/A
	Tested as specified in ISO 4892-1 and ISO 4892-2, modifications:	with the following	N/A
	Modifications to ISO 4892-1:		N/A





讯和ingl	IEC 60335-2-12	tring Lab	一寸讯检
Clause	Requirement + Test	Result - Remark	Verdict
5.1.6	The UV-C emitter is a low pressure mercury lamp with a quartz envelope having a continuous spectral irradiance of 10 W/m2 at 254 nm		N/A
	Subclause 5.1.6.1 and Table 1 are not applicable		N/A
5.2.4	The black-panel temperature shall be 63 °C +/- 3 °C		N/A
5.3.1	Humidification of the chamber air is specified in part 2 when necessary		N/A
9	This clause is not applicable	Fac	N/A
1 Set 1	Modifications to ISO 4892-2:	T THINK	N/A
7.1	At least three test specimens are tested	- Con	N/A
	Ten samples of internal wiring is tested		N/A
7.2	The specimens are attached to the specimen holders such that they are not subject to any stress		N/A
7.3	Apparatus prepared as specified		N/A
	The test specimens and, if used, the irradiance-measuring instrument are exposed for 1 000 h		N/A
7.4	If used, a radiometer is mounted and calibrated such that it measures the irradiance at the exposed surface of the test specimen	在用检测股份	NAT S
7.5	Material properties and test methods for parts providing mechanical support or impact resistance as specified in Table T.1	LCS 10	NXA
	Material properties and test method for electrical insulation of internal wiring as specified in Table T.2		N/A
8	This clause is not applicable		N/A







Shenzhen LCS Compliance Testing Laboratory Ltd. Add: Room 101, 201, Building A and Room 301, Building C, Juji Industrial Park, Yabianxueziwei, Shajing Street, Bao'an District, Shenzhen, Guangdong, China Tel: +(86) 0755-82591330 | E-mail: webmaster@lcs-cert.com | Web: www.lcs-cert.com Scan code to check authenticity

I



REPORT NO.: LCSA041923143S

	. nr.	th	on the	, of
Ż	Li开检测 HX	Lab LIEC	60335-2-12	女讯检测服
5	Clause	Requirement + Test	Result - Remark	Verdict

10.1	TABLE: Power input deviation						
Input deviation of/at:		P rated (W)	P measured (W)	ΔP	Required Δ P	Δ P Remark	
5V ===		10	9.4	-6.0%	±10%		-
Supplementary information:							

10.2	TABLE: Current deviation						
Current deviation of/at:		I rated (A)	I measured (A)	ΔI	Required Δ I	R	emark
	;5 \~		Sa Los P		100 10	5.15	
Supplementary information:							

11.8	TABLE: Heating test				Р	
	Test voltage (V)		1.15×10W			
	Ambient (°C)	Ambient (°C):				
Thermoco	Thermocouple locations		Max. temperature rise measured, Δ T (K)		ture rise (K)	
Switch	Switch		23.3		60	
Internal w	Internal wire lead to heating element		38.4		175	
Plastic en	nclosure inside	11.9		Cl.30		
Plastic en	nclosure outside	6.8		60		
	Surfaces within 25 mm around the outline of the hot functional surface		20.2			
Floor of te	Floor of test corner		2.4			
Wall of te	Wall of test corner		7.2 65			
Suppleme	entary information:					

11.8	.8 TABLE: Heating test, resistance method						N/A	
Mar	Test voltage (V):							
1 de	Ambient, t1 (°C)		.:			_		
	Ambient, t2 (°C)	Ambient, t2 (°C):				.:		
Temperature rise of winding		R1 (Ω)	R2 (Ω)	ΔΤ(Κ)	Max. Δ T (K)	-	ulation class	
Supplem	entary information:		•					

TRF No. IEC60335_2_12E



Page 81 of 104

REPORT NO.: LCSA041923143S

	IEC 60335-2-12			
Clause	Requirement + Test	Result - Remark		Verdict
13.2	TABLE: Leakage current			Р
	Heating appliances: 1,15 x rated input (W):	1.15×1		
	Motor-operated and combined appliances: 1,06 x rated voltage (V):			
Leakage	current between	l (mA)	Max. allowe	ed I (mA)
+/- poles	to accessible parts	0.005/0.005	0.7mA	peak
Suppleme	entary information:	•		
	14 测股份	3	T-AL	服份

14 测限份	则股份	~~~~~~~~~~~~~~~~~~~~~~~~~~~~~~~~~~~~~~
13.3 TABLE: Dielectric strength	sting Lab	NST CSTest Mg Lab
Test voltage applied between:	Test potential applied (V)	Breakdown / flashover (Yes/No)
Between current-carrying parts and accessible parts	500	No
Supplementary information:		

14	TABLE: Transient	ABLE: Transient overvoltages								
Clearance	between:	CI (mm)	Required Cl (mm)	Rated impulse voltage (V)	Impulse test voltage (V)	Flashover (Yes/No)				
	5	而服份								
Supplemer	tary information:	THIN Lah		Tillesting	Lab	THE				
,C2		LCS		LCS		The rea.				

16.2	TABLE: Leakage current					
	Single phase appliances: 1,06 x rated voltage (V):	-				
	Three phase appliances 1,06 x rated voltage divided by $\sqrt{3}$ (V):					
Leakage	current between	I (mA) Max. allow		ed I (mA)		
+/- poles	to accessible parts	0.005	0.005 0.5mA			
Supplem	entary information: Choose the most unfavorable state	e to test.				
	+Atom Lab)	上讯检测	dered		

16.3	TABLE: Dielectric strength		LCS TRU	Р		
Test voltage	applied between:	Test potential applied (V)				
Between cu	rrent-carrying parts and accessible parts	500	No			
Supplementary information: Choose the most unfavorable state to test.						

17 **TABLE: Overload protection**

TRF No. IEC60335_2_12E

I



Shenzhen LCS Compliance Testing Laboratory Ltd. Add: Room 101, 201, Building A and Room 301, Building C, Juji Industrial Park, Yabianxueziwei, Shajing Street, Bao'an District, Shenzhen, Guangdong, China Tel: +(86) 0755-82591330 | E-mail: webmaster@lcs-cert.com | Web: www.lcs-cert.com Scan code to check authenticity

N/A



	-	Page 82 of 104	REPO	RT NO.: LCSA041923143	
田检测服	tab - 女讯检	IEC 60335-2-12	ti Htto ing Lab	一 寸讯馆	
Clause	Requirement + Test	-19	Result - Rema	rk Verdict	
Thermocouple locations			perature rise ed, Δ T (K)	Max. temperature rise limit, Δ T (K)	
Suppleme	entary information:	·			

17	TABLE: Overload protection, resistance method						
	Test voltage (V)						
	Ambient, t1 (°C)			a 10 -			
MST I	Ambient, t2 (°C)		:		TIN IST ICS	rest -	
Temperatur	re of winding	R1 (Ω)	R2 (Ω)	ΔΤ(Κ)	T (°C)	Max. T (°C	
Supplemen	tary information:				•		

19	Abnormal ope	ration co	nditio	ons				Р
Operational	Operational characteristics				YES/NO Operational conditions			
	ectronic circuits e operation?	to control	No	0				
Are there "of	ff" or "stand-by"	position?	No	ab		金刑股的		一油检查
The unintended operation of the appliance results in dangerous malfunction?			No		LCS Testing		LCS TO	
Sub-clause	Operating conditions description	Test res descrip		PEC description	EMP 19.11.4	Software type required	19.11.3 PEC	Final result
19.2	N/A	N/A		N/A	N/A	N/A	N/A	N/A
19.3	N/A	N/A		N/A	N/A	N/A	N/A	N/A
19.4	N/A	N/A		N/A	N/A	N/A	N/A	N/A
19.5	N/A	N/A		N/A	N/A	N/A	N/A	N/A
19.6	N/A	N/A		N/A	N/A	N/A	N/A	N/A
19.7	N/A	N/A	Y	N/A	N/A	N/A	N/A	N/A
19.8	N/A	N/A		N/A	N/A	N/A	N/A	N/A
19.9	N/A	N/A		N/A	N/A	N/A	N/A	N/A
19.10	N/A	N/A		N/A	N/A	N/A	N/A	N/A
19.11.2	N/A	N/A		N/A	N/A	N/A	N/A	N/A
19.11.4.8	N/A	N/A		N/A	N/A	N/A	N/A	N/A
19.101	See table 19.13	See tabl 19.13	е	N/A	N/A	N/A	N/A	Р





Lift An ing La	ID LaIEC	C 60335-2-12	立闲检 7
Clause	Requirement + Test	Result - Remark	Verdict

Supplementary information:

19.7	TABLE: Abnormal operation, locked rotor/moving parts						
	Test voltage (V)						
	Ambient, t1 (°C)						
	Ambient, t2 (°C)					_	
Temperature of winding		R1 (Ω)	R2 (Ω)	Δ Τ (K) Τ (°C)		Max. T (°C)	
<	Li积检测的Lab		triff the ing La		- tif	检测	19 Lab
Suppleme	entary information:		LCSTEST		ST LCS	Test	

19.9	TABLE: Abnormal o	peration, run	ning overload				N/A
	Test voltage (V)		:				
	Ambient, t1 (°C)		:				
	Ambient, t2 (°C)		:				
Temperatu	re of winding	R1 (Ω)	R2 (Ω)	ΔΤ(Κ)	Ma	ax. T (°C)	
Supplemen	tary information:	一般测股份		THAN THE	453		10.3

19.13	TABLE: Abnormal op	peration, temperature rises	Р
Thermoc	ouple locations	Max. temperature rise measured, ΔT (K)	Max. temperature rise limit, ΔT (K)
		Cl.19.101	
Plastic en	closure inside	23.6	Cl.30
Floor of te	est corner	10.5	150
Wall of te	st corner	15.3	150
Ambient	a lik	24.8°C	
Supplem	entary information:	THE WAY	A TUBE W

Supplementary information:

Test 19.101: The appliance is operated at rated power input with the heated surface completely covered with felt strips for 7 h. 10W

Choose the most unfavorable state to test.

21.1	TABLE: Im	LE: Impact resistance P									
Impacts p	er surface	Surface tested	Impact energy (Nm)	Commer	nts						
Three	times	Plastic enclosure	0.5	No dama	ged						
Three	times	Glass enclosure	Glass enclosure 0.7 No damage		ged						

TRF No. IEC60335_2_12E

Shenzhen LCS Compliance Testing Laboratory Ltd.



Add: Room 101, 201, Building A and Room 301, Building C, Juji Industrial Park, Yabianxueziwei, Shajing Street, Bao'an District, Shenzhen, Guangdong, China Tel: +(86) 0755-82591330 | E-mail: webmaster@lcs-cert.com | Web: www.lcs-cert.com

Scan code to check authenticity





Clause

IEC 60335-2-12

Result - Remark

Verdict

Supplementary information:

Requirement + Test

Object / part No.	Manufacturer/ trademark	Type / model	Technical data	Standard	Mark(s) of conformity ¹⁾
Inlet for USB	Mid Ocean Brands B.V.	IN	5V === , 10W	EN 60335-2-12 EN 60335-1	Tested with appliance
Power wire	Mid Ocean Brands B.V.	2464	26AWG	EN 60335-2-12 EN 60335-1	Tested with appliance UL E516083
Switch	China Zhejiang Jialong Electron Co., Ltd	KAN-9	250V,6A,T85,1E4	IEC 61058- 1:2016 IEC 61058-1- 1:2016 EN IEC 61058- 1:2018 EN 61058-1- 1:2016	VDE 40033672
Internal wire	Guangdong Zhihe Wire & Cable CO LTD	1015 2468	105℃, 600 V, 18-26AWG	EN 60335-2-12 EN 60335-1	Tested with appliance UL E251728
(Alternative)	GUANG DONG XIN LONG ENTERPRISE CO	1015	105°C, 600V, 18- 26AWG	EN 60335-2-12 EN 60335-1	Tested with appliance UL E207567
Insulation Tube for Fan Motor	ZHONGSHAN FENGYU ELECTRICAL PARTS CO LTD	FY-600	600 V; 105 °C	ANSI/UL 224	E314739
Heat shrinkable tube	SHENZHEN WOER HEAT SHRINKABLE MATERIAL CO LTD	RSFR-H	600V, 125℃	EN 60335-2-12 EN 60335-1	Tested with appliance UL E203950
Heating element	Mid Ocean Brands B.V	MO2066	10W	EN 60335-2-12 EN 60335-1	Tested with appliance
Plastic enclosure	NINGBO LG YONGXING CHEMICAL CO LTD	HI-121H	ABS, HB	EN 60335-2-12 EN 60335-1	Tested with appliance UL E203955

28.1

TABLE: Threaded part torque test

Ρ

TRF No. IEC60335_2_12E





TING

	403	102 CD	CP-CD to a second se	
iH标测ma		IEC 6033	35-2-12	
Clause	Requirement +	Fest Concerne	Result - Rema	ark Verdict
Threaded	part identification	Diameter of thread (mm)	Column number (I, II, or III)	Applied torque (Nm)
Fixed enc	losure	2.58	II	0.4
Suppleme	entary information:			

29.1	TABLE: Clearances						Р		
	Overvoltage category	/		II					
			Type of insulation:						
Rated impulse voltage (V	Min. cl (mm)):	Basic (mm)	Supplementary (mm)	Reinforced (mm)	Functional (mm)		dict / mark		
330	0,2* / 0,5 / 0,8**					Ν	I/A		
500	0,2* / <u>0,5</u> / 0,8**				>0.5		Р		
800	0,2* / 0,5 / 0,8**					Ν	I/A		
1 500	0,5 / 0,8** / 1,0***					Ν	I/A		
2 500	1,5 / 2,0***					Ν	I/A		
4 000	3,0 / 3,5***					Ν	I/A 🏒		
6 000	5,5 / 6,0***	anni RG	th		24it	Ν	I/A		
8 000	8,0 / 8,5***	HAT INSTING	Lab	THATAS	g Lab	Ν	J/A		
10 000	11,0 / 11,5***	Ce	}	PA LOS		N	I/A 💥		

Supplementary information:

*) For tracks on printed circuit boards if pollution degree 1 and 2 **) For pollution degree 3 $\,$

***) If the construction is affected by wear, distortion, movement of the parts or during assembly

29.2	TABLE:	Creep	age dis	tances,	basic, sı	uppleme	entary a	nd reinfo	rced i	nsulat	ion	N/A
Working v (V)	oltage		Creepage distance (mm) Pollution degree									
		1		2			3		Туре	of insu	Ilation	Verdict
			Material group Material group									
			I	Ш	IIIa/IIIb	Ι	П	IIIa/IIIb*	B**	S**	R**	
≤50		0,18	0,6	0,85	1,2	1,5	1,7	1,9				N/A
≤50		0,18	0,6	0,85	1,2	1,5	1,7	1,9				N/A
≤50		0,36	1,2	1,7	2,4	3,0	3,4	3,8				N/A
125		0,28	0,75	1,05	1,5	1,9	2,1	2,4				N/A
125		0,28	0,75	1,05	1,5	1,9	2,1	2,4				N/A

TRF No. IEC60335_2_12E





Page 86 of 104

REPORT NO.: LCSA041923143S

Testing	dg		TT.Y	Testing	alEC 603	335-2-12	A L	TestingL	ab			北州
Clause	Requirer	ment +	Test	, .		-	Res	sult - Rem	nark			Verdict
12	25	0,56	1,5	2,1	3,0	3,8	4,2	4,8				N/A
25	0	0,56	1,25	1,8	2,5	3,2	3,6	4,0			_	N/A
25	0	0,56	1,25	1,8	2,5	3,2	3,6	4,0				N/A
25	0	1,12	2,5	3,6	5,0	6,4	7,2	8,0				N/A
40	0	1,0	2,0	2,8	4,0	5,0	5,6	6,3			_	N/A
40	0	1,0	2,0	2,8	4,0	5,0	5,6	6,3				N/A
40	0	2,0	4,0	5,6	8,0	10,0	11,2	12,6				N/A
50	0	1,3	2,5	3,6	5,0	6,3	^{ه/0} 7,1	8,0		—		N/A
50	0	1,3	2,5	3,6	5,0	6,3	7,1	8,0		LO		N/A
50	0	2,6	5,0	7,2	10,0	12,6	14,2	16,0				N/A
>630 an	d ≤800	1,8	3,2	4,5	6,3	8,0	9,0	10,0			—	N/A
>630 an	d ≤800	1,8	3,2	4,5	6,3	8,0	9,0	10,0	—			N/A
>630 an	id ≤800	3,6	6,4	9,0	12,6	16,0	18,0	20,0				N/A
>800 and	d ≤1000	2,4	4,0	5,6	8,0	10,0	11,0	12,5				N/A
>800 and	d ≤1000	2,4	4,0	5,6	8,0	10,0	11,0	12,5	—			N/A
>800 and	d ≤1000	4,8	8,0	11,2	16,0	20,0	22,0	25,0	—			N/A
>1000 an	d ≤1250	3,2	5,0	7,1	10,0	12,5	14,0	16,0	de			N/A
>1000 an	d ≤1250	3,2	5,0	7,1	10,0	12,5	14,0	16,0				N/A
>1000 an	d ≤1250	6,4	10,0	14,2	20,0	25,0	28,0	32,0				N/A
>1250 an	d ≤1600	4,2	6,3	9,0	12,5	16,0	18,0	20,0				N/A
>1250 an	d ≤1600	4,2	6,3	9,0	12,5	16,0	18,0	20,0				N/A
>1250 an	d ≤1600	8,4	12,6	18,0	25,0	32,0	36,0	40,0				N/A
>1600 an	d ≤2000	5,6	8,0	11,0	16,0	20,0	22,0	25,0				N/A
>1600 an	d ≤2000	5,6	8,0	11,0	16,0	20,0	22,0	25,0				N/A
>1600 an	d ≤2000	11,2	16,0	22,0	32,0	40,0	44,0	50,0				N/A
>2000 an	d ≤2500	7,5	10,0	14,0	20,0	25,0	28,0	32,0				N/A
>2000 an	d ≤2500	7,5	10,0	14,0	20,0	25,0	28,0	32,0	—	LC LC	—	N/A
>2000 an	d ≤2500	15,0	20,0	28,0	40,0	50,0	56,0	64,0		_		N/A
>2500 an	d ≤3200	10,0	12,5	18,0	25,0	32,0	36,0	40,0		_		N/A
>2500 an	d ≤3200	10,0	12,5	18,0	25,0	32,0	36,0	40,0			_	N/A
>2500 an	d ≤3200	20,0	25,0	36,0	50,0	64,0	72,0	80,0				N/A
>3200 an	d ≤4000	12,5	16,0	22,0	32,0	40,0	45,0	50,0		_		N/A
>3200 an	d ≤4000	12,5	16,0	22,0	32,0	40,0	45,0	50,0				N/A

TRF No. IEC60335_2_12E





Page 87 of 104

REPORT NO.: LCSA041923143S

		古道	检测版	IEC 603	335-2-12	- +1	1检测HZ	ab			古田柏
Clause Require	ment +	Test	3Test.		1	Res	sult - Rem	ark		18	Verdict
>3200 and ≤4000	25,0	32,0	44,0	64,0	80,0	90,0	100,0				N/A
>4000 and ≤5000	16,0	20,0	28,0	40,0	50,0	56,0	63,0				N/A
>4000 and ≤5000	16,0	20,0	28,0	40,0	50,0	56,0	63,0				N/A
>4000 and ≤5000	32,0	40,0	56,0	80,0	100,0	112,0	126,0				N/A
>5000 and ≤6300	20,0	25,0	36,0	50,0	63,0	71,0	80,0				N/A
>5000 and ≤6300	20,0	25,0	36,0	50,0	63,0	71,0	80,0				N/A
>5000 and ≤6300	40,0	50,0	72,0	100,0	126,0	142,0	160,0				N/A
>6300 and ≤8000	25,0	32,0	45,0	63,0	80,0	90,0	100,0				N/A
>6300 and ≤8000	25,0	32,0	45,0	63,0	80,0	90,0	100,0		10		N/A
>6300 and ≤8000	50,0	64,0	90,0	126,0	160,0	180,0	200,0				N/A
>8000 and ≤10000	32,0	40,0	56,0	80,0	100,0	110,0	125,0				N/A
>8000 and ≤10000	32,0	40,0	56,0	80,0	100,0	110,0	125,0				N/A
>8000 and ≤10000	64,0	80,0	112,0	160,0	200,0	220,0	250,0				N/A
>10000 and ≤12500	40,0	50,0	71,0	100,0	125,0	140,0	160,0				N/A
>10000 and ≤12500	40,0	50,0	71,0	100,0	125,0	140,0	160,0				N/A
>10000 and ≤12500	80,0	100,0	142,0	200,0	250,0	280,0	320,0				N/A

Supplementary information:

*¹ Material group IIIb is allowed if the working voltage does not exceed 50 V
 **³ B = Basic insulation, S = Supplementary insulation, R = Reinforced insulation

29.2	TABLE:	Creep	Creepage distances, functional insulation								
Working (V)	-				eepage dis (mm) ollution de				Verdict / Rei	mark	
		1		2			3				
			Ma	aterial g	roup	Ма	aterial g	roup			
			I	П	IIIa/IIIb	I	Ш	IIIa/IIIb*			
≤1(A the man	0,08	0,4	0,4	0,4	1,0	^{»/>} 1,0	1,0	N/A	ing Lab	
50	19	0,16	0,56	0,8	1,1	1,4	1,6	1,8	P		
125	5	0,25	0,71	1,0	1,4	1,8	2,0	2,2	N/A		
250)	0,42	1,0	1,4	2,0	2,5	2,8	3,2	N/A		
400)	0,75	1,6	2,2	3,2	4,0	4,5	5,0	N/A		
500)	1,0	2,0	2,8	4,0	5,0	5,6	6,3	N/A		
>630 and	d ≤800	1,8	3,2	4,5	6,3	8,0	9,0	10,0	N/A		
>800 and	≤1000	2,4	4,0	5,6	8,0	10,0	11,0	12,5	N/A		

TRF No. IEC60335_2_12E





	Requirer	nent +	Test				Res	sult - Remark		Verdict	
29.2	TABLE:	Creep	age dis	tances	function	al insul	ation			Р	
Working (V	voltage	•		Cre	eepage dis (mm) ollution de	stance			Verdict / Ren	nark	
		1		2			3				
			Material group				Ma	aterial g	roup		
			I	П	IIIa/IIIb	I	II	IIIa/IIIb*			
>1000 an	id ≤1250	3,2	5,0	7,1	10,0	12,5	14,0	16,0	N/A	n= (5)	
>1250 an	d ≤1600	4,2	6,3	9,0	12,5	16,0	18,0	20,0	N/A	ngLab	
>1600 an	id ≤2000	5,6	8,0	11,0	16,0	20,0	22,0	25,0	N/A		
>2000 an	d ≤2500	7,5	10,0	14,0	20,0	25,0	28,0	32,0	N/A		
>2500 an	id ≤3200	10,0	12,5	18,0	25,0	32,0	36,0	40,0	N/A		
>3200 an	id ≤4000	12,5	16,0	22,0	32,0	40,0	45,0	50,0	N/A		
>4000 an	id ≤5000	16,0	20,0	28,0	40,0	50,0	56,0	63,0	N/A		
>5000 an	id ≤6300	20,0	25,0	36,0	50,0	63,0	71,0	80,0	N/A		
>6300 an	d ≤8000	25,0	32,0	45,0	63,0	80,0	90,0	100,0	N/A		
>8000 and	d ≤10000	32,0	40,0	56,0	80,0	100,0	110,0	125,0	N/A		
>10000 an	id ≤12500	40,0	50,0	71,0	100,0	125,0	140,0	160,0	N/A	THIT	



information:

*) Material group IIIb is allowed if the working voltage does not exceed 50 V

30.1	TABLE: Ball Pr	essure Test of Therm	oplastics		Р
Allowed im	pression diame	er (mm):	≤2mm		
Object/ Par	t No./ Material	Manufacturer/ trademark	Test temperature (°C)	Impression diame	eter (mm)
Plastic enclo	osure	See table 24.1	75	1.0	
Supplement	ary information:		- 113		- 113

30.2 TABLE: Resistance to heat and fire - Glow wire tests Ρ **Object/** Glow wire test (GWT); (°C) Manufacturer Part No./ 650 750 Verdict Material 550 850 trademark ti te ti te Х Plastic See table ----------Pass --enclosure 24.1 No flame

TRF No. IEC60335_2_12E

%Z0 -1⊊-

Shenzhen LCS Compliance Testing Laboratory Ltd. Add: Room 101, 201, Building A and Room 301, Building C, Juji Industrial Park, Yabianxueziwei, Shajing Street, Bao'an District, Shenzhen, Guangdong, China Tel: +(86) 0755-82591330 | E-mail: webmaster@lcs-cert.com | Web: www.lcs-cert.com

Scan code to check authenticity

I



Page 89 of 104

REPORT NO.: LCSA041923143S

田检测的La	Q	· 立讯检刊	IEC	60335-2-	12	· 訊检测版 Lab		古田香
Clause	Requirement + Te	est cs res	1 E -		R	Result - Remark	K	Verdict
Switch	See table 24.1				0s	0s	Pass	Pass
Object/ Part No./	Manufacturer /	Glow		mmability 'FI), °C	index		ion temp. T), °C	Verdict
Material	trademark	550	650	750	850	675	775	
The test spe	cimen passed the	e glow wire	e test (GW	VT) with no	o ignitior	n [(te – ti) ≤ 2s]	(Yes/No)	Yes
If no, then su	urrounding parts p	assed the	e needle-f	lame test o	of annex	c E (Yes/No)		No
	cimen passed the v-wire (Yes/No)?				•	•		Yes
Ignition of th	e specified layer p	placed und	derneath t	the test sp	ecimen	(Yes/No)	:	No
Supplement	ary information:							

- 550 °C GWT not relevant (or applicable) to parts of material classified at least HB40 or if relevant HBF
 - The GWIT pre-selection option, the 850 °C GWFI pre-selection option, and the 850 °C GWT are not relevant (or applicable) for attended appliances

30.2/30.4	TABLE: Needle- flame test (NFT)				N/A	
Object/ Par Material	t No./	Manufacturer/ trademark	Duration of application of test flame (ta); (s)	Ignition of specified layer Yes/No	Duration of burning (tb) (s)	Verdict
<u>10</u> 2.			- 12	LC2.	- 1	1 <u>0</u> 5

Supplementary information:

- NFT not relevant (or applicable) for Parts of material classified as V-0 or V-1

- NFT not relevant (or applicable) for Base material of PCBs classified as V-0 or if relevant VTM-0







TRF No. IEC60335_2_12E





Page 90 of 104

Attachment No.1: EUROPEAN GROUP DIFFERENCES AND NATIONAL DIFFERENCES

Clause

Requirement - Test

Result - Remark

Verdict

A	TACHMENT TO TEST REP	PORT		
(Household	IEC 60335-2-12 IP DIFFERENCES AND NAT I and similar electrical appliance Particular requirements for wa	nces – Safety –		
	EN 60335-2-12:2003+A1:200	008+A11:2019+A2:2019;		
Differences according to EN 60335-1: 2012 + A11: 2014 + A13: 2017 + A1: 2019 + A14: 20 + A2: 2019 + A15: 2021;				
Little cs Testing Lab	EN 62233: 2008			

	CENELEC COMMON MODIFICATIONS (EN)		
6.1	Delete "class 0" and "class 01"	Class III	Р
7.1	Single-phase appliances to be connected to the supply mains: 230 V covered		N/A
	Multi-phase appliances to be connected to the supply mains: 400 V covered		N/A
7.12	The instructions include the substance of the followi	ng:	Р
L讯检测股份 LCS Testing L	- this appliance can be used by children aged from 8 years and above and persons with reduced physical, sensory or mental capabilities or lack of experience and knowledge if they have been given supervision or instruction concerning use of the appliance in a safe way and understand the hazards involved	立讯检测器份 LCS Testing Lab	Ρ
	- children shall not play with the appliance		Р
	- cleaning and user maintenance shall not be made by children without supervision		Ρ
8.1.1	Also test probe 18 of EN 61032 is applied		N/A
	The appliance being in every possible position during the test except that		N/A
NS I	appliances normally used on the floor and having a mass exceeding 40 kg are not tilted	US THE	N/A
The s	The force on the probe in the straight position is increased to 10 N when probe 18 is used	Les a	N/A
	When using test probe 18 the appliance is fully assembled as in normal use without any parts removed, and		N/A
	parts intended to be removed for user maintenance are also not removed		N/A

TRF No. IEC60335_2_12E



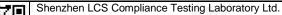


Attachmen	t No.1: EUROPEAN GROUP DIFFERENCES AND	D NATIONAL DIFFERENCES	立讯检
Clause	Requirement - Test	Result - Remark	Verdict
8.1.3	Instead of test probe B, test probe 18 and test probe 13, for appliances other than those of class II, test probe 41 of IEC 61032 is applied with a force not exceeding 1 N to live parts of visibly glowing heating elements, all poles of which can be disconnected by a single switching action		N/A
8.2	Compliance is checked by applying the test probes of EN 61032		N/A
NSI II	For built-in appliances and fixed appliances, the test probe B and probe 18 of EN 61032 are applied only after installation	ISL 立语检测	N/A
15.1.2	Appliances with an automatic cord reel tested with the cord in the most unfavourable position so that the reeling of the wet cord may affect electrical insulation during operation, the cord not being dried before reeling		N/A
20.2	For appliances having dangerous moving parts, due to their working function, e.g. the needle of a sewing machine, tools of kitchen machines or the blade of an electrical knife, full protection is not possible for performing their intended use		N/A
试检测股份 CS Testing La	When using a test probe similar to test probe B of EN 61032, having a circular stop face and applied with a force of 5N, the accessories and detachable covers are removed	立讯检测股份 LCS Testing Lab	£01 *
	When using test probe 18 it is applied with a force of 2,5N on the appliance fully assembled	-	N/A
22.12	Other parts intended to be detached during use, maintenance or cleaning (e.g. batteries, battery covers, lids, attachments, steam nozzles) are not considered as parts providing a similar function as handles, knobs, grips, levers		N/A
22.17	The requirement is not applicable to built-in appliances		N/A
24.1	Components comply with the safety requirements specified in the relevant EN standards as far as they reasonably apply	立語権制	Р
	Motors are not required to comply with EN 60034- 1, but tested as part of the appliance according to this standard	The root	N/A
	Relays are tested as part of the appliance according to this standard		N/A
	Relays may be alternatively tested to EN 60730-1 and the additional requirements in EN 60335-1		N/A





Clause	Requirement - Test	Result - Remark	Verdic
	The requirements of Clause 29 of this standard apply between live parts of components and accessible parts of the appliance.		Р
	Components may comply with the requirements for clearances and creepage distances for functional insulation as specified in the relevant component standard		Ρ
NS1 I	The requirements of 30.2 of this standard apply to parts of non-metallic material in components including parts of non-metallic material supporting current-carrying connections inside components	日本語	Ρ
The	Components that have not been previously tested or do not comply with the standard for the relevant component are tested according to the requirements of 30.2		Ρ
	Components that have been previously tested and s resistance to fire requirements in the standard for the be retested provided that:		N/A
	- the severity specified in the component standard is not less than the severity specified in 30.2, and		N/A
16测股份	- the test report for the component states the values of $t_{\rm e}$ and $t_{\rm i}$ acc. to EN 60695-2-11	1 绘测股份	N/A
CS Testing L	If the above two conditions are not satisfied, the component is tested as part of the appliance	LCS Testing Lat	N/A
	Power electronic converter circuits are not required to comply with EN 62477-1, but tested as part of the appliance according to this standard		N/A
	Unless components have been previously tested and found to comply with the relevant standard for the number of cycles specified, they are tested in accordance with 24.1.1 to 24.1.9		N/A
×	For components mentioned in 24.1.1 to 24.1.9, no additional tests specified in the relevant standard for the component are necessary other than those specified in 24.1.1 to 24.1.9	上田村三	Ρ
E	Components that have not been separately tested and found to comply with the relevant standard, and	Los Test	Р
	components that are not marked or not used in accordance with their marking,		N/A
	are tested in accordance with the conditions occurring in the appliance, the number of samples being that required by the relevant standard		Р







Clause	Requirement - Test	Result - Remark	Verdi
	Lamp holders and starter holders that have not been previously tested and found to comply with the relevant standard are tested as a part of the appliance and additionally comply with the gauging and interchangeability requirements of the relevant standard under the conditions occurring in the appliance		N/A
Ţ	Where the relevant standard specifies these gauging and interchangeability requirements at elevated temperatures, the temperatures measured during the tests of Clause 11 are used	在田楂市	N/A
Par I	There are no additional tests specified for nationally standardized plugs such as those detailed in IEC/TR 60083 or connectors complying with the standard sheets of EN 60320-1 and EN 60309, unless they are specifically mentioned in the text of this standard	Les Les L	N/A
	Plugs and socket-outlets and other connecting devices of interconnection cords are not interchangeable with plugs and socket-outlets listed in IEC/TR 60083 or IEC 60906-1, or		N/A
いう一般が	with connectors and appliance inlets complying with the standard sheets of IEC 60320-1,	いた「川川陸台	N/A
LCS Testing L	direct supply to these parts from the supply mains gives rise to a hazard	LCS Testing Lab	N/A
	For plugs used in CENELEC countries Annex ZH applies		N/A
24.1.7	If the remote operation of the appliance is via a telecommunication network, the relevant standard for the telecommunication interface circuitry in the appliance is EN 41003		N/A
	Compliance with Clause 8 of this standard is not impaired by connecting the appliance to a device covered by EN 41003		N/A
24.Z1	Type S2 and S3 capacitors according to EN 60252-1 are not required to undergo the testing as required by 30.2.2 and 30.2.3.1	ISA LOST OST	N/A
25.1	Plugs and pins for insertion into socket outlets follow the relevant standards sheets in Annex ZH		N/A
25.7	Rubber sheathed cords (60245 IEC 53) are not suitable for appliances intended to be used outdoors, or		N/A
	when they are liable to be exposed to significant amount of ultraviolet radiation		N/A





	Page 94 of 104	4 REPORT NO.: LCSA041	923143S
Attachmer	nt No.1: EUROPEAN GROUP DIFFERENCES	AND NATIONAL DIFFERENCES	工讯将
Clause	Requirement - Test	Result - Remark	Verdict
25.25	Instead of IEC/TR 60083, dimensions of the pins and engagement face of plugs of appliances tha are inserted into socket-outlets are in accordanc with the dimensions of the relevant plug standar	at Ce	N/A
	Common plugs and socket-outlets types in CENELEC countries as shown in Annex ZH		N/A
26.11	Conductors connected by soldering are not considered to be positioned or fixed so that reliance is not placed upon the soldering alone to maintain them in position unless they are held in place near the terminals independently of the solder		N/A
29.3.Z1	Appliance constructed so that if there is a possibility of damaging the insulation during installation, the insulation withstands the scratch and penetration test of 21.2	1	N/A
32	Compliance regarding electromagnetic fields is checked according to EN 62233		Р
Annex I, 19.I.101	The appliance is supplied at rated voltage and operated under normal operation with each of th fault conditions specified	IE	N/A
	The duration of the test is as specified in 19.7	_ 113	N/A
THE MILEY	the man the man have a set of the local	一天校测版中	
ZA	ANNEX ZA (NORMATIVE) SPECIAL NATIONAL CONDITIONS	LCS Testing	Р
	Denmark, Sweden, Norway and Finland	<u> </u>	N/A
7.12.8	The maximum inlet water pressure is at least 1,0 MPa		N/A
	Norway		N/A
19.5	The test is also applicable to appliances intended to be permanently connected to fixed wiring	d	N/A

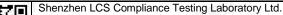
rce is	SPECIAL NATIONAL CONDITIONS		
	Denmark, Sweden, Norway and Finland		N/A
7.12.8	The maximum inlet water pressure is at least 1,0 MPa:		N/A
	Norway		N/A
19.5	The test is also applicable to appliances intended to be permanently connected to fixed wiring		N/A
	t Rta ma Lab	立讯检测	
- Si	Norway	ST LOST B	N/A
22.2	The second paragraph of this subclause, dealing with single-phase, permanently connected class I appliances having heating elements, is not applicable due to the supply system		N/A
	Denmark		N/A







Attachme	nt No.1: EUROPEAN GROUP DIFFERENCES AND	D NATIONAL DIFFERENCES	工讯
Clause	Requirement - Test	Result - Remark	Verdi
22.47	The maximum inlet water pressure is at least 1,0 MPa		N/A
	Ireland and United Kingdom		N/A
25.8	In the table, the lines for 10 A and 16 A are replaced	l by:	N/A
	> 10 and \leq 13 1,25 (1,0) ^b		N/A
	> 13 and ≤ 16 1,5 (1,0) ^b		N/A
- 11	Rtaing Lab	力讯检 滞	
ZB	ANNEX ZB (INFORMATIVE) A-DEVIATIONS	LCS TO	N/A
	Ireland		N/A
25.6	These regulations apply to all plugs for domestic use at a voltage of not less than 200 V and in general allow only plugs complying with I.S. 401:1997, or equivalent, to be fitted to domestic appliances		N/A
田检测股份	United Kingdom	一田检测度份	N/A
25.1 and 25.25	These regulations apply to all plugs for domestic use at a voltage of not less than 200 V and in general allow only plugs to BS 1363 to be fitted to domestic appliances.	LCS Testing	N/A
	It also allows plugs to BS 4573 and EN 50075 to be fitted to shavers and toothbrushes		N/A
ZC	ANNEX ZC (NORMATIVE) NORMATIVE REFERENCES TO INTERNATIONAL CORRESPONDING EUROPEAN PUBLICATIONS	- PUBLICATIONS WITH THEIR	Р
US I	A list of documents referred to in the text of this standard in such a way that some or all of their content constitutes requirements of this document	して して して して い の い し の い し の い し の い し い し の い の い の い の い の い の い の い の い の い の い の い の い の い の い の い の い の い の い の い の い の い の い の い の い の い の い の い の い の い の い の い の い の い の い の い の い の い の い の い の い の い の い の い の い の い の い の い の い の い の い の い の い の い の い の い の い の い の い の い の い の い の い の い の い の い の い の い の い の い の い の い の い の い の い の い の い の い の い の い の い の い の い の い の い の い の い の い の い の い の い の い の い の い の い の い の い の い の い の い の い の い の い の い の い の い の い の い の い の い の い の い の い の い の い の い の い の い の い の い の い つ の の い の い の い の い の い の い の い の い の い の い の い の い の い の い の い い い い い い い い い い い い い	Р
ZD	ANNEX ZD (INFORMATIVE) IEC and CENELEC CODE DESIGNATIONS FOR F		Ρ
	A table with IEC and CENELEC code designations for flexible cords		Р







Addoninier	nt No.1: EUROPEAN GROUP DIFFERENCES AND	D NATIONAL DIFFERENCES	
Clause	Requirement - Test	Result - Remark	Verc
ZE	ANNEX ZE (INFORMATIVE) SPECIFIC ADDITIONAL REQUIREMENTS FOR AI INTENDED FOR COMMERCIAL USE	PPLIANCES AND MACHINES	N//
7.1	Business name and full address of the manufacturer and, where applicable, his authorized representative		N//
	Model or type reference:		N/.
	Serial number, if any		N/.
. 11	Production year	立讯检测	N//
1 ST L	Designation of the appliance	ST LCS Test	N/.
7.12	Instructions provided with the appliance so that the appliance can be used safely		N/
	The instructions contain at least the following inform	ation:	N/.
	- the business name and full address of the manufacturer and, where applicable, his authorized representative		N/
	 model or type reference of the appliance as marked on the appliance itself, except for the serial number 		N//
LCS Testing L	- the designation of the appliance together with its explanation in case it is given by a combination of letters and/or numbers	立讯检测版 ^{DJ} LCS Testing Lab	N//
	- the general description of the appliance, when needed due to the complexity of the appliance		N/
	- specific precautions if required during installation, operation, adjusting, user maintenance, cleaning, repairing or moving		N//
	 when needed drawings, diagrams, descriptions and explanations necessary for the safe use and user maintenance of the appliance 		N//
Ţ	- the possible reasonably foreseeable misuse and, whenever relevant, a warning against the effects it may have on the safe use of the appliance	九 讯检测	N//
Ea .	The words "Original instructions" appear on the language version(s) verified by the manufacturer or by the authorized representative	LOS TON	N/
	When a translation of the original instructions has been provided by a person introducing the appliance on the market; the meaning of the sentence "Translation of the original instructions" appear in the relevant instructions delivered with the appliance		N//





Clause	Requirement - Test	Result - Remark	Verdict
	The instructions for maintenance/service to be done by specialized personnel, mandated by the manufacturer or the authorized representative may be supplied in only one Community language which the specialized personnel understand		N/A
	The instructions indicate the type and frequency of inspections and maintenance required for safe operation including the preventive maintenance measures		N/A
7.12.ZE1	If needed for specific appliances, the following inform	nation to be given:	N/A
	- on use, transportation, assembly, dismantling when out of service, testing or foreseeable breakdowns, if these operations have consequences on stability of the appliance in order to avoid overturning, falling or uncontrolled movements of the appliance or of its component parts	LOS TAS	N/A
	- on how to maintain adequate mechanical stability when in use, during transportation, assembly, dismantling, scrapping and any other action involving the appliance		N/A
	- on the protective measures to be taken by the user, including, where appropriate, the personal protective equipment to be provided	立讯检测股份	NZĂ
	- on the operating method to be followed in the event of accident or breakdown; if a blockage is likely to occur the operating method to safely unblock the appliance		N/A
	 on the specifications on the spare parts to be used, when these affect the health and safety of the operator 		N/A
	- on airborne noise emissions, determined and decla relevant Part 2, which includes:	ared in accordance with the	N/A
1	 the A-weighted emission sound pressure level at workstations, where this exceeds 70 dB(A); 	立讯检测	N/A
- Det v	 where this level does not exceed 70 dB(A), this fact is indicated 	Los Los Ton	N/A
	 the peak C-weighted instantaneous sound pressure value at workstations, where this exceeds 63 Pa (130 dB in relation to 20 μPa) 		N/A





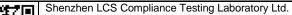


Attachmer	nt No.1: EUROPEAN GROUP DIFFERENCES AN	ID NATIONAL DIFFERENCES	
Clause	Requirement - Test	Result - Remark	Ver
	- the A-weighted sound power level emitted by the machinery, where the A-weighted emission sound pressure level at workstations exceeds 80 dB(A)		N
7.12.ZE2	The instructions includes a warning to disconnect the appliance from its power source during service and when replacing parts		N
	If the removal of the plug is foreseen, it is clearly indicated that the removal of the plug has to be such that an operator can check from any of the points to which he has access that the plug remains removed	D 上 LCS Test	Z
	If this is not possible, due to the construction of the appliance or its installation, a disconnection with a locking system in the isolated position is provided		Ν
19.11.4.8	The appliance continues to operate, without causing any hazard to the user, from the same point in its operating cycle at which the voltage fluctuation occurred, or		Ν
	a manual operation is required to restart it		N
20.1	Appliances and their components and fittings have adequate mechanical stability during transportation, assembly, dismantling and any other action involving the appliance	立讯检测程份 LCS Testing Lab	Ν
20.2	Dangerous moving transmission parts safeguarded either by design or guards	1	N
	When guards are used, they are fixed guards, interlocking movable guards or protective devices		N
	Moving parts directly involved in the function of the made completely inaccessible fitted with:	appliance which cannot be	N
	 fixed guards or interlocking movable guards preventing access to those sections of the parts that are not used in the work, and 		N
ST.	- adjustable guards restricting access to those sections of the moving parts where access is necessary	· LCST est	N
	Interlocking movable guards used where frequent access is required		N
21.1	Appliances and their components and fittings have adequate mechanical strength and is constructed to withstand such rough handling that may be expected in normal use, during transportation, assembly, dismantling, scrapping and any other		N





Clause	Requirement - Test	Result - Remark	Verdi
22.ZE.1	For appliances provided with a seat, the seat gives adequate stability		N/A
	The distance between the seat and the control devices capable of being adapted to the operator		N/A
22.ZE.2	For appliances provided with separate devices for the start and the stop functions, the stop function is unambiguously identifiable and does always override the start function		N/A
E	For appliances provided with one device performing the start and the stop function, the stop function is unambiguously identifiable and does always override the start function	E 並訊检測 Los test	N/A
22.ZE.3	Appliances designed in such a way that incorrect mounting is avoided, if this can lead to an unsafe situation		N/A
	If this is not possible, information on the correct mounting is given directly on the part and/or the enclosure		N/ <i>F</i>
22.ZE.4	Where the weight, size or shape prevents appliances from being moved manually, they are fitted with attachments for lifting gear, or	- 113	N/A
Li机检测版D	so designed that they can be fitted with such attachments, or	立语检测的 Lab	N/A
	be shaped in such a way that standard lifting gear can easily be used		N/A
	Appliances to be moved manually are constructed or equipped so that they can be moved easily and safely		N/A
22.ZE.5	The fixing systems of fixed guards which prevent access to dangerous moving transmission parts only removable with the use of tools		N/A
Ţ	If such guards have to be removed by the user for routine cleaning or maintenance their fixing systems remain attached to the fixed guards or to the machine after removal	立形检测	N/A
- Maria	Where possible, guards are incapable of remaining in place without their fixings	Les Los .	N/A
	This does not apply if, after removal of the screws, or if the component is incorrectly repositioned, the appliance becomes inoperative		N/A
	Movable guards are interlocked		N/A







Clause	Requirement - Test	Result - Remark	Verdic
	The interlocking devices prevent the start of hazardous appliance functions until the guards are fixed in their position, and give a stop command whenever they are no longer closed		N/A
	Where it is possible for an operator to reach the dan hazardous appliance functions has ceased, movable guard locking device in addition to an interlocking de	e guards associated with a	N/A
	- prevents the start of hazardous appliance functions until the guard is closed and locked, and		N/A
E	 keeps the guard closed and locked until the risk of injury from the hazardous appliance functions has ceased 	LCS Test	N/A
	Interlocking movable guards remain attached to the appliance when open, and		N/A
	they are designed and constructed in such a way that they can be adjusted only by means of an intentional action		N/A
22.ZE.6	Interlocking movable guards designed in such a way that the absence or failure of one of their components prevents starting or stops the hazardous appliance functions	- 13	N/A
工讯检测版中 LCS Testing La	The guard is opened to the extent needed to cause the interlocking to operate and is then closed, the number of operations being defined in the specific Part 2	立讯检测版 ^{Lab} LCS Testing Lab	N/A
	After this test any defect that may be expected in normal use is applied to the interlock system, including interruption of the supply, only one defect being simulated at a time		N/A
	After these tests the interlock system is fit for further use		N/A
22.ZE.7	Adjustable guards restricting access to areas of the moving parts strictly necessary for the work are:		N/A
İ	 adjustable manually or automatically, depending on the type of work involved, and 	1 1用检测	N/A
See 1	- readily adjustable without the use of tools	LCS 1	N/A
22.ZE.8	In case of interruption, re-establishment after an interruption or fluctuation in whatever manner of the power supply, the appliance does not restart		N/A
	However, automatic restarting of the operation is allowed if the appliance may continue to operate, without causing any hazard to the user, from the same point in its operating cycle at which the voltage interruption or fluctuation occurred		N/A



P,



107 *

Attachmer	nt No.1: EUROPEAN GROUP DIFFERENCES AND	D NATIONAL DIFFERENCES	立讯林
Clause	Requirement - Test	Result - Remark	Verdic
22.ZE.9	Appliances fitted with means to isolate them from all energy sources		N/A
	Such isolators are clearly identified, and		N/A
	they are capable of being locked if reconnection endanger persons		N/A
	After the energy source is disconnected, it is possible to dissipate any energy remaining or stored in the circuits of the appliance without risk to persons		N/A
ZF	ANNEX ZF (INFORMATIVE) CRITERIA APPLIED FOR THE ALLOCATION OF PRODUCTS COVERED BY STANDARDS IN THE EN 60335 SERIES UNDER LVD OR MD		N/A
	List of standards under CENELEC/TC61 with the allocation under the LVD (Low Voltage Directive) or the MD (Machinery Directive)		N/A
ZG	ANNEX ZG (NORMATIVE) UV APPLIANCES		N/A
	The following modifications to this standard apply to appliances having UV emitters		N/A
L讯检测股份	This annex is not applicable to appliances covered by the scopes of IEC 60335-2-27, IEC 60335-2-59 or IEC 60335-2-109	立讯检测股份 Tasting Lab	N/A
7.12.ZG	The instructions for appliances incorporating UVC emitters include the substance of the following: WARNING — This appliance contains a UV emitter. Do not stare at the light source	LCS .	N/A
32	For appliances incorporating UV emitters the manufacturer delivers a declaration providing evidence that the plastic material exposed to the radiation is UV resistant		N/A
ZH	ANNEX ZH (INFORMATIVE) Common plug and socket-outlet types in CENELEC countries		N/A
E T	In general, supply cords of single-phase appliances having a rated current not exceeding 16 A are fitted with a plug complying with the following standard sheets:	EI LCS Test	N/A
	- for class I appliances or class II appliances with functional earth, standard sheet EU2, EU3 or EU4		N/A
	- for class II appliances, standard sheet EU5, EU6		N/A





Clause	Requirement - Test	Result - Remark	Verdic
	There are exemptions or differences in certain CENELEC countries		N/A
ZZA	ANNEX ZZA (INFORMATIVE) RELATIONSHIP BETWEEN THIS EUROPEAN STANDARD AND THE SAFETY OBJECTIVES OF DIRECTIVE 2014/35/EU [2014 OJ L96} AIMED TO BE COVERED		N/A
	This standard provides one means of conforming to safety objectives of Directive 2014/35/EU		N/A
E	When cited in the Official Journal under that Directive, compliance with the normative clauses of this standard given in Table ZZA.1 confers a presumption of conformity with the safety objectives of that Directive and associated EFTA regulations	LCS Test	N/A
	Compliance with this Part 1 when used together with the relevant Part 2 provides one means of conformity with the safety objectives		N/A
ZZB	ANNEX ZZB (INFORMATIVE) RELATIONSHIP BETWEEN THIS EUROPEAN STANDARD AND THE ESSENTIAL REQUIREMENTS OF DIRECTIVE 2006/42/EC AIMED TO BE COVERED		N/A
E讯检测股化 .csTestingL	This standard provides one means of conforming to essential requirements of EU Directive 2006/42/EC	立讯检测股份 LCS Testing Lab	N/A
	When cited in the Official Journal under that Directive, compliance with the normative clauses of this standard given in Table ZZB.1 confers a presumption of conformity with the essential requirements of that Directive and associated EFTA regulations		N/A
	Compliance with this Part 1 when used together with the relevant Part 2 provides one means of conformity with the essential health and safety requirements		N/A

Annex EN 6	52233:2008		
Clause	Requirement + Test	Result - Remark	Verdict
EMF- ELEC	TROMAGNETICS FIELDS		
	The tested product also complies with the requirements of EN 62233:2008		Р
	Limit100%	Measured max. : 1.120%	Р





Attachment No.2: Product Photos

Details of: External view for model MO2066



External view for model MO2066 Details of:




TRF No. IEC60335_2_12E





Attachment No.2: Product Photos

Details of: Internal view for model MO2066



Details of: Internal view for model MO2066



-----END OF REPORT-----

TRF No. IEC60335_2_12E



Shenzhen LCS Compliance Testing Laboratory Ltd. Add: Room 101, 201, Building A and Room 301, Building C, Juji Industrial Park, Yabianxueziwei, Shajing Street, Bao'an District, Shenzhen, Guangdong, China Tel: +(86) 0755-82591330 | E-mail: webmaster@lcs-cert.com | Web: www.lcs-cert.com Scan code to check authenticity